

2020 PRICE LIST COMMERCIAL

Revision 1.4

NEVERS.

Terms and Conditions of Sale

Credit and Payment Terms

Nevers Industries does not allow for automatic open account terms for new customers, current customers whose accounts are in arrears, nor for individuals, or non-commercial purposes. A credit application will be sent to each new customer. New customers are encouraged to begin establishing a credit rating with Nevers Industries prior to placing an order. Our customers are responsible to provide the necessary current and accurate information. Orders are 50% due upon receipt and 50% net 30 if approved. Nevers Industries will apply a 1-1/2% per month service charge to all past due accounts. Accounts that are 90 days past due will be subject to collection proceedings without any additional notice. If legal action is necessary to settle collection proceedings, the purchaser agrees to pay Nevers' incurred legal representation fees and/or court costs. Orders will not be processed for past due accounts until the amount due, including any service charges, is paid in full. Orders will not be scheduled for production until the deposit is received. A bank letter of credit may be required for any order over \$50,000 net.

Prices

Our prices are list; freight prepaid, F.O.B. Maple Grove, Minnesota, and are subject to change without notice. Quoted prices must be accepted within 30 days or re-quoted for date and approval. Freight is prepaid and allowed for normal ground transportation within the 48 contiguous states, must ship to dock location. Air freight, will calls, and special delivery will be quoted and invoiced separately. Prices do not include installation, storage, or sales tax.

Packaging

Nevers Industries' pricing includes packing for North American shipment. Only environmentally safe packing materials are used. Large furniture pieces will be packed with wood reinforcements for added protection. For special packaging, crating or overseas shipment, please contact Nevers Industries for a quote.

Delivery

Nevers Industries will select the method of shipment, carrier, and routing. Carrier selection is solicited to provide the best service to each customer in their location. All shipments are sent prepaid, FOB Maple Grove, Minnesota. **Nevers Industries' liability ends when the carrier issues a receipt to Nevers Industries.** This is acknowledgement by the transportation company that the shipment has been received by the freight company in good condition and title of the goods and risk of loss transfers to the buyer. The order shall be considered complete. Prepaid freight does not change the F.O.B. status of the product and risks involved in Invoices relevant to the partial shipments are payable as they fall due.

Freight Terms

All orders under \$2,000 net are subject to a minimum order/ additional freight charge of \$275 net; Nevers Industries also reserves the right to establish a freight and fuel surcharge fee to cover variable freight costs. This charge will be established at the time of order.

Lead Times

The lead time on an order begins when Nevers Industries receives the deposit and the signed drawings. All acknowledgments will contain the estimated shipping date. We are not responsible for delays in scheduling or failure to make scheduled shipping date due to strikes, lockouts or other labor complications, war, riots, Acts of God, fires, accidents, restraints affecting shipment or credit, reduced

supply or excessive cost of fuel or raw material, delays from suppliers, compliance with Government regulations, or other unforeseen contingencies. When delays in final product delivery dates are caused on the part of the purchaser, we reserve the right to invoice up to 100% of the remaining contract amount and, in addition, to charge the purchaser any costs associated with delivery delays.

Order Acknowledgement

All orders are subject to final acceptance by Nevers Industries. Receipt of our acknowledgement indicates acceptance of your order subject to our terms and conditions. If pricing on the purchase order is different than the acknowledged pricing, the acknowledgement will take precedence over the purchase order. Nevers Industries attempts to clarify all orders. But in the event of any discrepancy, please notify Nevers Industries immediately. Failure to notify Nevers Industries of a discrepancy within 48 hours will constitute acceptance of the order as acknowledged. All orders are subject to credit approval at any time.

Change Orders

Nevers Industries will make every attempt to honor any reasonable engineering, production, or shipping change request approved by Nevers Industries. Change orders will be accepted only if the request is made in writing and received in time to comply with established delivery dates. Nevers Industries reserves the right to increase our acknowledged price and adjust lead times to make the requested changes. Nevers Industries will assess charges to the customer for change orders, cancellations, and delivery deferments as stipulated in the following:

Change Order Charges

Received prior to signed approval drawings will be charged up to \$500 net. All changes are subject to price/lead time review by Nevers.

Changes received after signed approval drawings, but prior to production, will incur fees associated for any work done by Nevers Industries plus the up to the \$500 maximum net charge above.

Cancellations:

Cancellations after receipt of the purchase order will be assessed the *total accumulated cost of the project* plus up to \$500 net cancellation charge

Deferred Shipments/Storage by the Manufacturer

All merchandise will ship upon completion of production. No shipment can be postponed by the customer. If customer is unable to take delivery of merchandise when ready for shipment, Nevers Industries may transfer the merchandise to storage. All on-site cost for storage and freight will be at customer's expense. Transfer to storage will be considered delivered for all purposes including invoicing and payment. The customer must acknowledge that title of the goods stored and risk of loss transfers to the customer. Customer will bear the risk of loss or damage during storage. Deferred shipment charges will be assessed from the completion date. Storage is subject to a minimum of \$70.00 net /day storage fee.



AMERICANA COLLECTION

Shipment Claims

Legal title of merchandise passes to the buyer upon acceptance by the carrier. The buyer must inspect all cartons on arrival for visible or concealed damage. In the event of visible freight damage, the buyer must make a notation on the freight bill; immediately notify Nevers Industries for an inspection; and file a freight claim. Do not sign the receipt until the visual inspection is complete at the time of delivery. If concealed damage is discovered, Nevers Industries must be notified within 5 days. Keep all packaging materials for inspection (do not destroy). Failure to do so may impair or cancel the ability to make a successful claim. Do not install damaged product. Caution: When a clear receipt is obtained by a carrier, the carrier is no longer responsible for damages or shortages. Damaged freight cannot be refused by the consignee (buyer). Processing claims for damages and shortages are the responsibility of Nevers Industries. At no time can claims be deducted from our invoices.

Returns

All Nevers Industries products are made to order. Therefore, merchandise may not be returned without specific consent from Nevers Industries. Unauthorized returns will be refused by the shipping department.

Miscellaneous

All merchandise shown in our catalog is the property of Nevers Industries. We reserve the sole right to manufacture and distribute it. All patterns, tools, and designs developed for the production of any product will remain the property of Nevers Industries. All published dimensions are approximate and if the exact sizes are critical, we suggest that you request actual measurements. Price list data supersedes all other specifications, whether verbal or written, and may not be altered without the written consent of an officer of Nevers Industries. Typing and clerical errors on any agreement, publication, correspondence, price list, or product literature pieces are subject to correction at any time without notice. Due to variations beyond our control, all wood and upholstery products are subject to slight variations in color, texture, and grain.

Disclaimer

Nevers Industries reserves the right to change prices, specifications, fabrics, dimensions and finishes at any time without prior notice. This right to change also applies to discontinuing models at any time, as well as catalog and price list contents.

Warranty

Nevers Industries, Maple Grove, MN warrants its products to be free from defects in material and workmanship for a period of 10 years from the date of shipment to the customer.

Our warranty covers Nevers Industries' products used in non-residential locations and assumes typical single-shift workday use with nominal care by the end-customer. Our warranty only applies to new products sold through Nevers Industries' authorized extended sales distribution network in North America. Our warranty is non-transferable from the original purchasing entity or individual owner.

Product options supported installed features, and any other ancillary systems and parts, whether provided by Nevers Industries or supplied by the customer, carry their own manufacturer's or distributor's warranties. These items may include, but are not limited to, natural and engineered stone tops and inlays, metal bases, height-adjustment systems, decorative signage, glass tops or transaction accents, electrical power systems, and/or lighting systems.

In the event of making a warranty claim, it is up to the customer to notify Nevers Industries as soon as possible. Nevers Industries reserves the right to examine the warranty claim and provide an appropriate response. Nevers Industries will then, as our sole obligation, either repair or replace parts, materials, components or other directly associated systems provided by Nevers Industries and any other approved incurred expenses due to the warranty issue. In the case of irreplaceable custom materials, unique processes or vendor-supplied components no longer supported, we will provide alternate, yet equal, solutions.

Any structural modification, dismantling and reinstalling, or improper use or storage of our products may void the warranty. Similarly, failure to control the expressed limits of temperature, humidity, or ambient lighting exposure throughout the life of Nevers Industries products may influence any potential indemnity and/or void our warranty. Additionally, our warranty does not cover: damage during shipping caused by a freight carrier; uncontrollable natural variances in wood grain or texture, finish hue or color; and damage from excessive wear (such as, but not limited to, singular or repetitive scratching or denting from jewelry, writing instruments or other such hard objects), misuse, negligence or modification on the part of the customer.

Nevers Industries herein extends no other warranties, expressed, depicted, or implied, including warranty of merchantability or fitness for a particular purpose. Nevers Industries shall not be liable for loss of time, inconvenience, commercial loss, incidental or consequential damages. No warranties other than those contained herein will be implied and Nevers Industries, Inc. does not authorize any person to create any warranties other than those contained herein.



General Specifications

Wood Veneers

Nevers® products are manufactured primarily of Plain Sliced Mahogany, Walnut, Oak, Cherry, Paldao and Maple. Other woods may be specified. Please contact Nevers Industries for price and availability. Veneer panels are laid up with plain sliced faces and are balanced on back to minimize warping and balance stresses.

Wood Surface Cleaning

Wood furniture should be cleaned with a damp, soft cloth, wiping in the direction of the wood grain. Wood surface should then be dried with a dry, soft cloth. Monthly, wood surfaces should be cleaned with a soft cloth using a quality wood cleaner. Following cleaners' directions, slightly dampen soft cloth and wipe in direction of wood grain. Dry the wood surface with a dry, soft cloth. Ammonia or any type of oil should be avoided.

Standard Wood Finishes

Nevers' standard finish is a multi-step process involving dyes, stain, sealer, toner, and lacquer. For added protection and durability, the final topcoat on all tabletops is catalyzed lacquer. All finishes have been formulated for maximum clarity to enhance the natural characteristics of each wood species. Standard finish is open pore. Semi-filled and filled finishes require an upcharge and may extend the lead time. Please contact Nevers Industries for price and delivery date.

Custom Wood Stains and Finishes

Virtually any wood finish or color sample can be matched to your specifications. A finish sample or stain sample is required from the customer before the process of matching approval can begin. The upcharge for custom finishes varies with the type of finish and with the quantity ordered.

Levels (Types) of Stain to Match Sample (STM) Requests

A "Custom Color only" Sample basis Standard NI Veneers and Standard Finish (20-degree satin, open pore)

- \$250 Pre-Contract
- N/C Post Contract
- Lead Time 5 7 business days

B "Custom Sheen" and "Custom Color" Sample basis anything other than NI Standard Topcoat (20-degree satin, open pore)

- \$500 Pre-Contract
- TBD Post Contract
- Lead Time 7 10 business days

C Add Alt: "Custom Veneer Spec" (Add to either "A" or "B" as applicable) basis requiring any veneer spec other than NI Standard (species or cut or matching)

- \$250 Pre-Contract
- TBD Post Contract
- Lead Time 14 business days

Costs are applicable per # of samples requested. Costs based on ground shipping only from Nevers Industries. Customer may opt for faster shipping at own cost. Costs to customer are refundable upon receipt of a project PO, payable as a discount on final order.

Note: COLOR VARIATION WILL OCCUR IN THE GRAIN OF ALL WOOD SPECIES.

This is an inherent characteristic caused by the annual growth rings found in all hardwoods and the way the boards and veneers are cut across these growth rings. In some species, this color variation is very subtle. In other species this color variation is obvious and at times radical.

The process of finishing hardwood veneers determines whether these variations are enhanced or subdued. Natural finishes will show color variations in the grain and enhance the beauty of the wood to its fullest extent. Other stains and finishes tend to blend in these variations to some extent dependent upon the depth of color and the method of application.

Standard Laminates

Standard, non-premium Wilsonart, Formica, Nevamar, and Pionite Laminates

Custom Laminates

Any commercially available laminate may be specified. Most custom laminate orders may extend the standard delivery date.



Standard Veneer Finishes

2020 Wood Veneer Finishes at a Glance

All finishes are 20-degree sheen



AM1









AM3 Royal Mahogany



AM4 **Ebonized Mahogany**





BW4 Noble Walnut





BW2 **Quartered Walnut**



BW6 Midtown Walnut

WO2

Natural Rift Oak



BW3

American Walnut

Natural Maple

Large images are available online at www.nevers.com/resources/finishes-profiles/veneer/.

*Natural Paldao is an exotic wood, up-charges and production availability apply, contact Nevers for details.



NM1

Nevers 2020 Wood Veneer Finishes Specifications

Species	Code	Description	Wood Species	Veneer Cut	Veneer Face Matching	Finish Process
	BW1	Natural Walnut	Walnut	Plain Sliced	Book Matched	Natural (Clear) / Open Pore / 20 deg Conversion Varnish
	BW2	Natural Quartered Walnut	Walnut	Quartered	Slip Matched	Natural (Clear) / Open Pore / 20 deg Conversion Varnish
WALNUT	BW3	American Walnut	Walnut	Plain Sliced	Book Matched	Stain / Open Pore / 20 deg Satin Conversion Varnish
WAL	BW4	Noble Walnut	Walnut	Plain Sliced	Book Matched	Stain / Open Pore / 20 deg Satin Conversion Varnish
	BW5 Heritage Walnut		Walnut	Plain Sliced	Book Matched	Stain / Open Pore / 20 deg Satin Conversion Varnish
	BW6 Midtown Walnut		Walnut	ut Plain Sliced Book		Stain / Open Pore / 20 deg Satin Conversion Varnish
≥ 4	AM1	Natural Ribbon Mahogany	African (Sapele) Mahogany	Quartered (Ribbon)	Slip Matched	Natural (Clear) / Open Pore / 20 deg Conversion Varnish
MAHOGONY	AM2	Dark Mahogany	African (Sapele) Mahogany	Plain Sliced	Book Matched	Stain / Open Pore / 20 deg Satin Conversion Varnish
IAHC	AM3	Royal Mahogany	African (Sapele) Mahogany	Plain Sliced	Book Matched	Stain / Open Pore / 20 deg Satin Conversion Varnish
2	AM4	Ebonized Mahogany	African (Sapele) Mahogany	Plain Sliced	Book Matched	Stain / Open Pore / 20 deg Satin Conversion Varnish
CHERRY	BC1	Amber Cherry	Cherry	Plain Sliced	Book Matched	Stain / Open Pore / 20 deg Satin Conversion Varnish
MAPLE	NM1	Natural Maple	Hard Maple(Sap - Select White)	Plain Sliced	Slip Matched	Natural (Clear) / Open Pore / 20 deg Conversion Varnish
ΟΑΚ	W01	Natural Oak	White Oak	Plain Sliced	Slip Matched	Natural (Clear) / Open Pore / 20 deg Conversion Varnish
UAK	WO2	Natural Rift Oak	White Oak	Rift	Slip Matched	Natural (Clear) / Open Pore / 20 deg Conversion Varnish
EXOTIC	PA1	Natural Paldao	Paldao	Quartered (Plain)	Slip Matched	Natural (Clear) / Open Pore / 20 deg Conversion Varnish

Legacy Veneer Finishes

Our previous color finishes are still available as special order for customers in order to match their previous orders. To quote or request these finishes, please first contact Nevers for availability and pricing. Email us at <u>info@nevers.com</u> or call 800.2423.

Wood Species and Finish Color Codes.





WALNUT





PW Presidential Walnut



DW Dark Walnut



EW Ebony Walnut

MW Mahogony Walnut

LAMINATE FINISHES

Wilsonart [LINK to Wilsonart website]

Any Wilsonart non-premium laminates in finishes (-38) fine velvet and (-60) matte are acceptable. Nevers may be able to use other laminates from other manufacturers. To confirm availability and finish, contact Nevers directly.

38 - Fine Velvet Texture -



A smooth textured finish with moderate reflective value. Glossometer reading: MD and CD 14 +/- 2

60 - Matte



Textured finish with moderate reflective quality. Recommended for horizontal and vertical application. Glossometer reading: MD and CD 10 +/- 2



Fabric





Mir4631 Bone

Mir1366 Shadow



STANDARD EDGE PROFILES

WOOD PROFILES



AA - Step Radius



AB - Reverse Bevel



AD - Beaded Edge



AE - Eased Lineal



AL - Lineal Bevel



AO - Oval











AS - Step Oval



AX - Arc



AP - Premium Knife Edge



AZ - Bullnose

LAMINATE PROFILES



LV - LAMINATE - Lineal PVC Edge



LS - LAMINATE - Lineal Self Edge



DOOR AND DRAWER PULLS





AMERICANA TABLE BASE DIMENSIONS

Thin Panel Bases

		BA5 THIN PANEL BASES							
	Table Width	Outside Dimensions	Inside Dimensions	Wire Management Opening Size					
	30"	1-1/2 x 18	N/A	N/A					
	36"	1-1/2 x 20	N/A	N/A					
Thin Panel	42"	1-1/2 x 24	N/A	N/A					

Panel Bases

	BB5 PANEL BASES							
	Table Width	Outside Dimensions	Inside Dimensions	Wire Management Opening Size				
	48"	4 x 24	3-1/2 x 22-1/2	2 ø				
	54"	4 x 30	3-1/2 x 28-1/2	2 ø				
Panel	60"	4 x 30	3-1/2 x 28-1/2	2 ø				

Rectangle Bases

	BC5 RECTANGLE BASES							
	Table Width	Outside Dimensions	Inside Dimensions	Wire Management Opening Size				
	48"	10 x 24	6-1/2 x 22-1/2	6ø				
	54"	10 x 30	6-1/2 x 28-1/2	6 ø				
Rectangle	60"	10 x 30	6-1/2 x 28-1/2	6 ø				

Drum Bases (With or Without Doors)

	BD5 DI	BD5 DRUM BASES (WITH OR WITHOUT DOORS)								
0	Table Width	Outside Dimensions	Inside Dimensions	Wire Management Opening Size						
	48"	18 ø	17 ø	6 ø						
	54"	24 ø	23 ø	6 ø						
Drum	60"	24 ø	23 ø	6 ø						

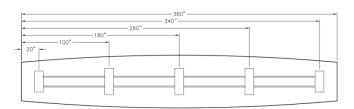
Drum



AMERICANA BASE CENTER LINE LOCATIONS

Panel, Rectangle and Panel/Rectangle Bases (Inches)

Top Leng	gth	Base 1	Bas	e 2	Base	e 3	Base	e 4	Base 5
96"	20		76						
120"	20		100						
144"	20		72	124					
168"	20		84	148					
192"	20		96	172					
216"	20		108	196					
240"	20		86-3/4	153-	1/2	220·	-1/4		
264"	20		94-3/4	169	1/2	244	-1/4		
288"	20		102-3/4	185-	1/2	268	-1/4		
312"	20		88	156		224		292	
336"	20		94	186		242		316	
360"	20		100	180		260		340	
216" 240" 264" 288" 312" 336"	20 20 20 20 20 20 20		108 86-3/4 94-3/4 102-3/4 88 94	196 153- 169 185- 156 186	1/2	244 268 224 242	-1/4	316	



Metal Bases

Top Length	Base 1	Base 2	Base 3	Base 4	Base 5 Bas	se6 E	Base 7	
96"	20	76						
120"	20	60	100					
144"	20	72	124					
168"	20	62-5/8	105-3/8	148				233 3/8"
192"	20	70-5/8	121-3/8	172				126 5/8"
216"	20	64	108	152	196			
240"	20	70	120	170	220			
264"	20	76	132	188	244			
288"	20	69-5/8	119 ¼	168 ¾	218-3/8 2	268		
312"	20	74-3/8	128 ¾	183 ¼	237-5/8 2	292		
336"	20	69-3/8	118-5/8	168	217-3/8 2	266-5/8	316	
360"	20	73-3/8	126-5/8	180	233-3/8 2	286-5/8	340	



AMERICANA ROUND TOPS



Tops			WOOD EDGES	LAMINATE	
			AA, AB, AD, AE, AL, AO, AQ, AR, AS, AX, AZ	LV, LS	
Size	Model Number	Top Sections	Edge Code	List Price	List Price
42" dia	R/TA1/04200	1	Below	\$2,316	\$1,111
48" dia	R/TA1/04800	1	Below	\$2,983	\$1,233
54" dia	R/TA1/05400	1	Below	\$3,362	\$2,004
60" dia	R/TA1/06000	1	Below	\$4,038	\$2,258
72" dia	R/TA1/07200	2	Below	\$4,531	\$3,047

EDGE CODES: Tops delivered price includes one edge profile type, either in wood or laminate. Choose from the edge codes below, reference our edge list for larger images of profiles.

WOOD: CONTEMPORARY - AO (Oval); AB (Reverse Bevel); AL (Lineal Bevel); AZ (bullnose); AR (Radius); AX (Arc); AE (Eased Lineal) TRADITIONAL - AS (Step Oval); AD (Beaded); AA (Step Radius); AQ (Traditional)

LAMINATE: LV (Lineal PVC); LS (Lineal Self)

Bases			WOOD / LAMINATE	METAL		
			BD5 Std Drum	BS1 Single X	BT1 Quad X	
Size	Model Number	Wood Bases Included	Base Code	List Price	List Price	List Price
42" dia	R//04200	1	Below	\$1,037	\$475	N/A
48" dia	R//04800	1	Below	\$1,037	\$475	N/A
54" dia	R//05400	1	Below	\$1,172	N/A	\$1,081
60" dia	R//06000	1	Below	\$1,172	N/A	\$1,081
72" dia	R//07200	1	Below	\$1,346	N/A	\$1,147

BASE CODES: Bases delivered price includes one wood/laminate or metal base selection.





METAL: BS1 (Single X) or BT1 (Quad X)





GENERAL SPECIFICATIONS:

- 1. Tops are 1 3/16" thick. Edges are NII® construction joinery.
- 2. Wood bases have access doors when ordered with Power/Communication option.
- 3. Metal bases ship with a snap-on wire chase when ordered with Power/Communication option.
- 4. Laminates with simulated wood grain will run the length of the table and may or may not match up at table seams.

*Not available with drum or half drum bases

тор			ВА	SE	OPT	POWER	
1. Model Number	2. Edge Code	3. Finish (See pg. 5)	4. Model Number	5. Finish (See pg. 5)	6. Top Pattern	7. Base Pattern	8. Power
R/BD5/04200	AB	BC	R/TA1/04200 BC		R/INL	R/BX3-BL	Pages 46-52

AMERICANA[™] SMALL RECTANGLE TOPS



Tops					WOOD EDGES	LAMINATE
					AA, AB, AD, AE, AL, AO, AQ, AR, AS, AX, AZ	LV, LS
Table Length	Size	Model Number	Number of Top Sections	Edge Code	List Price	List Price
30" wide						
4'	48" x 30"	R/TB1/04830	1	Below	\$2,804	\$1,433
5'	60" x 30"	R/TB1/06030	1	Below	\$3,243	\$1,751
6'	72" x 30"	R/TB1/07230	1	Below	\$3,354	\$2,015
36" wide						
6'	72" x 36"	R/TB1/07236	1	Below	\$3,479	\$2,224
7'	84" x 36"	R/TB1/08436	1	Below	\$3,697	\$2,406
42" wide						
6'	72" x 42"	R/TB1/07242	1	Below	\$3,697.10	\$2,406
7'	84" x 42"	R/TB1/08442	1	Below	\$4,165.70	\$2,578

EDGE CODES: Tops delivered price includes one edge profile type, either in wood or laminate; Choose from the edge codes below, reference our edge for larger images of profiles.

WOOD: CONTEMPORARY - AO (Oval); AB (Reverse Bevel); AL (Lineal Bevel); AZ (bullnose); AR (Radius); AX (Arc); AE (Eased Lineal) TRADITIONAL - AS (Step Oval); AD (Beaded); AA (Step Radius); AQ (Traditional)

LAMINATE: LV (Lineal PVC); LS (Lineal Self)

Bases					WOOD / LAM	IINATE BASES	METAL BASES		
					BA5 Std. Thin	BB5 Std. Panel	BQ1 METAL T	BR1 METAL T	
Table Length	Size	Model Number	Number of Wood Bases Included	Base Code	List Price	List Price	List Price	List Price	
30" and 36" wide									
4'	48" x 30"	R//04830/36	2	Below	\$1,351	\$1,419	\$563	N/A	
5'	60" x 30"	R//06030/36	2	Below	\$1,351	\$1,419	\$563	N/A	
6'	72" x 30"	R//07230/36	2	Below	\$1,351	\$1,419	\$563	N/A	
7'	84" x 36"	R//08430/36	2	Below	\$1,351	\$1,419	\$563	N/A	
42" wide									
6'	72" x 42"	R//07242	2	Below	\$1,351	\$1,419	N/A	\$704	
7'	84" x 42"	R//08442	2	Below	\$1,351	\$1,419	N/A	\$704	

BASE CODES: Bases delivered price includes one wood/laminate or metal base selection.

WOOD: BA5 (Std Thin Panel -1-1/2"); BB5 (Std Panel - 4")



METAL:

BQ1 (Metal T); BR1 (Metal T)





TOP OPTIONS:

	: with 1/4" Powder-Coated Silver or Black Alum. Inlay Model Number R/SBE y	
Tabletop	im Laminate Tops s may be ordered with a laminate inset in premium Wilsonart Laminate	no charge
For all po	ower options, see pages 44-50.	
BASE	OPTIONS:	
	Metal InlayMetal Color: Silver or Blac	kPer Base\$282
	Plinth BasePlinth Color: Silver or Blac	:kPer Base\$135
	Traditional Molding* Model Number R/BX8Molding Color: Varies *Not available with drum bases	Per Base\$241

ТОР		BASE			OPTIONS		POWER
1. Model Number	2. Edge Code	3. Finish (See pg. 5)	4. Model Number	5. Finish (See pg. 5)	6. Top Pattern	7. Base Pattern	8. Power
R/BA5/08442	AL	LM	R/TB1/08442	LM	R/INL	R/BX6 - SIL	Pages 46-52



AMERICANA™ 48" W RECTANGLE TOP



Tops WOOD EDGES LAMINATE AA, AB, AD, AE, AL, AO, AQ, AR, LV, LS AS, AX, AZ List Price Model Number List Price Length Size Top Sections Edge Code \$5,319 96" x 48" R/TC1/09648 \$2,921 8' Below 1 \$7,143 10' 120" x 48" R/TC1/12048 1 Below \$3,526 \$8,925 12' 144" x 48" R/TC1/14448 2 Below \$4,128 14' 168" x 48" R/TC1/16848 2 Below \$11,686 \$4,937 16' 192" x 48" R/TC1/19248 2 \$13,349 \$6,276 Below \$15,227 18' 216" x 48" R/TC1/21648 2 Below \$7,281 \$17,105 20' 240" x 48" R/TC1/24048 2 \$8,373 Below \$18,983 22' 264" x 48" R/TC1/26448 3 Below \$9,461 \$20,862 24' 288" x 48" R/TC1/28848 3 Below \$10,597 26' 312" x 48" R/TC1/31248 3 Below \$22,740 \$11,762 \$24,619 336" x 48" R/TC1/33648 3 28 \$12,938 Below 30' 360" x 48" R/TC1/36048 4 Below \$26,497 \$14,103

EDGE CODES: Tops delivered price includes one edge profile type, either in wood or laminate; Choose from the edge codes below, reference our edge for larger images of profiles.

 WOOD:
 CONTEMPORARY - AO (Oval); AB (Reverse Bevel); AL (Lineal Bevel); AZ (bullnose); AR (Radius); AX (Arc); AE (Eased Lineal)

 TRADITIONAL - AS (Step Oval); AD (Beaded); AA (Step Radius); AQ (Traditional)

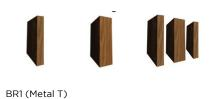
LAMINATE: LV (Lineal PVC); LS (Lineal Self)

Bases				WOOD/LAMINATE BASES			METAL
				Panel BB5	Rec BC5	Panel/Rec BN5	BF1 Metal T
Top Size	Model Number	Wood Bases Included	Base Code	List Price	List Price	List Price	List Price
8'*	R//09648	2	Below	\$1,419	\$1,788	N/A	\$912
10'*	R/ /12048	2	Below	\$1,419	\$1,788	N/A	\$1,368
12'	R//14448	3	Below	\$2,127	\$2,681	\$2,745	\$1,368
14'	R//16848	3	Below	\$2,127	\$2,681	\$2,745	\$1,825
16'	R//19248	3	Below	\$2,127	\$2,681	\$2,745	\$1,825
18'	R//21648	3	Below	\$2,127	\$2,681	\$2,745	\$1,825
20'	R//24048	4	Below	\$2,837	\$3,574	\$3,718	\$2,280
22'	R//26448	4	Below	\$2,837	\$3,574	\$3,718	\$2,280
24'	R//28848	4	Below	\$2,837	\$3,574	\$3,718	\$2,280
26'	R//31248	5	Below	\$2,837	\$3,574	\$3,718	\$2,737
28'	R//33648	5	Below	\$4,468	\$4,468	\$3,718	\$2,737
30'	R//36048	5	Below	\$4,468	\$4,468	\$3,718	\$2,737

BASE CODES: Bases delivered price includes one wood/laminate or metal base selection.

WOOD: BB5 (Std Panel - 4"); BC5 (Rectangle - 10"); BN5 (Panel/Rectangle)





GENERAL SPECIFICATIONS:

- Tops are 1 3/16" thick. Edges are NII® construction joinery.
- Wood bases have access doors when ordered with Power/Communication option.
- Laminates with simulated wood grain will run the length of the table and may or may not match up at table seams.

TOP OPTIONS:

METAL:

	ТОР		ВА	SE			POWER
1. Model Number	2. Edge Code	3. Finish (See pg. 5)	4. Model Number	5. Finish (See pg. 5)	6. Top Pattern	7. Base Pattern	8. Power
R/BM5/36048	AQ	EP	R/TC1/36048	EP	R/INL	R/BX8	Pages 46-52



AMERICANA™ 54" W RECTANGLE TOP



Tops					WOOD EDGES	LAMINATE
					AA, AB, AD, AE, AL, AO, AQ, AR, AS, AX, AZ	LV, LS
Length	Size	Model Number	Top Sections	Edge Code	List Price	List Price
8'	96" x 54"	R/TC1/09654	1	Below	\$6,314	\$3,157
10'	120" x 54"	R/TC1/12054	1	Below	\$7,813	\$3,911
12'	144" x 54"	R/TC1/14454	2	Below	\$9,765	\$4,681
14'	168" x 54"	R/TC1/16854	2	Below	\$12,549	\$5,765
16'	192" x 54"	R/TC1/19254	2	Below	\$14,605	\$6,954
18'	216" x 54"	R/TC1/21654	2	Below	\$16,660	\$7,943
20'	240" x 54"	R/TC1/24054	2	Below	\$19,073	\$9,272
22'	264" x 54"	R/TC1/26454	3	Below	\$20,772	\$10,479
24'	288" x 54"	R/TC1/28854	3	Below	\$22,829	\$11,737
26'	312" x 54"	R/TC1/31254	3	Below	\$24,885	\$13,027
28'	336" x 54"	R/TC1/33654	3	Below	\$26,939	\$14,330
30'	360" x 54"	R/TC1/36054	4	Below	\$28,996	\$15,620

EDGE CODES: Tops delivered price includes one edge profile type, either in wood or laminate; Choose from the edge codes below, reference our edge for larger images of profiles.

WOOD: CONTEMPORARY - AO (Oval); AB (Reverse Bevel); AL (Lineal Bevel); AZ (bullnose); AR (Radius); AX (Arc); AE (Eased Lineal) TRADITIONAL - AS (Step Oval); AD (Beaded); AA (Step Radius); AQ (Traditional)

LAMINATE: LV (Lineal PVC); LS (Lineal Self)

Bases				WOOD/LAMINATE BASES			METAL
				Panel BB5	Rec BC5	Panel/Rec BN5	BF1 Metal TT
Top Size	Model Number	Wood Bases Included	Base Code	List Price	List Price	List Price	List Price
8′	R//09654	2	Below	\$1,806	\$2,276	N/A	\$966
10'	R//12054	2	Below	\$1,806	\$2,276	N/A	\$1,450
12'	R//14454	3	Below	\$2,660	\$3,352	\$3,099	\$1,450
14'	R//16854	3	Below	\$2,660	\$3,352	\$3,099	\$1,933
16'	R//19254	3	Below	\$2,660	\$3,352	\$3,099	\$1,933
18'	R//21654	3	Below	\$2,660	\$3,352	\$3,099	\$1,933
20'	R//24054	4	Below	\$3,548	\$4,469	\$4,393	\$2,416
22'	R//26454	4	Below	\$3,548	\$4,469	\$4,393	\$2,416
24'	R//28854	4	Below	\$3,548	\$4,469	\$4,393	\$2,416
26'	R//31254	5	Below	\$4,434	\$5,587	\$5,294	\$2,899
28'	R//33654	5	Below	\$4,434	\$5,587	\$5,294	\$2,899
30'	R//36054	5	Below	\$4,434	\$5,587	\$5,294	\$2,899

BASE CODES: Bases delivered price includes one wood/laminate or metal base selection. Choose from the edge codes below, reference our edge for larger images of profiles.

WOOD: BB5 (Std Panel - 4"); BC5 (Rectangle - 10"); BN5 (Panel/Rectangle)



METAL: BF1 (Metal TT)



GENERAL SPECIFICATIONS:

- Tops are 1 3/16" thick. Edges are NII® construction joinery.
- Wood bases have access doors when ordered with Power/Communication option.
- Laminates with simulated wood grain will run the length of the table and may or may not match up at table seams.

TOP OPTIONS:

Starburst with 1/4" Powder-Coated Black Aluminum Inlay Inlay Only		
Wood Trim Laminate Tops Tabletops may be ordered with a laminate inset in any non-premium Wilsonart Laminate.	Model Number R/LIN	no charge
For all power options, see pages 44-50.		

BASE OPTIONS:



ТОР		BASE		OPTIONS		POWER	
1. Model Number	2. Edge Code	3. Finish (See pg. 5)	4. Model Number	5. Finish (See pg. 5)	6. Top Pattern	7. Base Pattern	8. Power
R/BH5/14454	AT	NC	R/TC1/14454	CC	R/SBE	R/BX7 - BL	Pages 46-52



AMERICANA™ 60" W RECTANGLE TOP



Tops WOOD EDGES LAMINATE AA, AB, AD, AE, AL, AO, AQ, AR, AS, AX, AZ List Price Length Size Model Number **Top Sections** Edge Code List Price \$7,345 R/TC1/09660 \$3,393 8' 96" x 60" 1 Below 120" x 60" \$8,973 10' R/TC1/12060 1 Below \$4,293 \$9,104 12′ 144" x 60" R/TC1/14460 2 \$5,174 Below \$14,235 14′ 168" x 60" R/TC1/16860 2 Below \$6,593 2 \$16,510 16′ 192" x 60" R/TC1/19260 Below \$7,628 2 \$18,784 18′ 216" x 60" R/TC1/21660 \$8,846 Below \$19,588 240" x 60" R/TC1/24060 2 \$10,173 20' Below 264" x 60" R/TC1/26460 3 \$21,454 \$11,496 22' Below 288" x 60" R/TC1/28860 3 \$23,704 \$12,876 24' Below 3 \$26,024 26' 312" x 60" R/TC1/31260 Below \$14,292 R/TC1/33660 3 \$28,278 \$15,720 28′ 336" x 60" Below 360" x 60" R/TC1/36060 \$30,550 30' 4 Below \$17,136

EDGE CODES: Tops delivered price includes one edge profile type, either in wood or laminate; Choose from the edge codes below, reference our edge for larger images of profiles.

 WOOD:
 CONTEMPORARY - AO (Oval); AB (Reverse Bevel); AL (Lineal Bevel); AZ (bullnose); AR (Radius); AX (Arc); AE (Eased Lineal)

 TRADITIONAL - AS (Step Oval); AD (Beaded); AA (Step Radius); AQ (Traditional)

LAMINATE: LV (Lineal PVC); LS (Lineal Self)

Bases				WOOD/LAMINATE BASES			METAL
				Panel BB5	Rec BC5	Panel/Rec BN5	BF1 Metal TT
Top Size	Model Number	Wood Bases Included	Base Code	List Price	List Price	List Price	List Price
8′	R//09660	2	Below	\$1,806	\$2,276	N/A	\$966
10'	R//12060	2	Below	\$1,806	\$2,276	N/A	\$1,450
12'	R//14460	3	Below	\$2,660	\$3,352	\$3,099	\$1,450
14'	R//16860	3	Below	\$2,660	\$3,352	\$3,099	\$1,933
16'	R//19260	3	Below	\$2,660	\$3,352	\$3,099	\$1,933
18'	R//21660	3	Below	\$2,660	\$3,352	\$3,099	\$1,933
20'	R//24060	4	Below	\$3,548	\$4,469	\$4,393	\$2,416
22'	R//26460	4	Below	\$3,548	\$4,469	\$4,393	\$2,416
24'	R//28860	4	Below	\$3,548	\$4,469	\$4,393	\$2,416
26'	R//31260	5	Below	\$4,434	\$5,587	\$5,294	\$2,899
28'	R//33660	5	Below	\$4,434	\$5,587	\$5,294	\$2,899
30'	R//36060	5	Below	\$4,434	\$5,587	\$5,294	\$2,899

BASE CODES: Bases delivered price includes one wood/laminate or metal base selection.

WOOD: BB5 (Std Panel - 4"); BC5 (Rectangle - 10"); BN5 (Panel/Rectangle)





METAL: BF1 (Metal TT)



GENERAL SPECIFICATIONS:

- Tops are 1 3/16" thick. Edges are NII® construction joinery.
- Wood bases have access doors when ordered with Power/Communication option.
- Laminates with simulated wood grain will run the length of the table and may or may not match up at table seams.

TOP OPTIONS:

	t with 1/4" Powder-Coated Silver or Black Alum. Inlay Model Number R/SBE\$3,014 y
Tabletop	im Laminate Tops Is may be ordered with a laminate inset in premium Wilsonart Laminateno charge
For all po	ower options, see pages 44-50.
BASE	OPTIONS:
	Metal InlayModel Number R/BX3Metal Color: Silver or BlackPer Base
	Plinth BasePlinth Base

	ТОР		BASE		OPTIONS		POWER
1. Model Number	2. Edge Code	3. Finish (See pg. 5)	4. Model Number	5. Finish (See pg. 5)	6. Top Pattern	7. Base Pattern	8. Power
R/BH5/14460	AT	NC	R/TC1/14460	СС	R/SBE	R/BX7 - BL	Pages 46-52



AMERICANA™ 48" W ARC RECTANGLE TOP



Tops					WOOD EDGES	LAMINATE
					AA, AB, AD, AE, AL, AO, AQ, AR, AS, AX, AZ	LV, LS
Length	Size	Model Number	Edge Code	Top Sections	List Price	List Price
8'	96" x 48"	R/TD1/09648	Below	1	\$5,423	\$3,008
10'	120" x 48"	R/TD1/12048	Below	1	\$7,284	\$3,631
12'	144" x 48"	R/TD1/14448	Below	2	\$9,104	\$4,250
14'	168" x 48"	R/TD1/16848	Below	2	\$11,921	\$5,084
16'	192" x 48"	R/TD1/19248	Below	2	\$13,615	\$6,464
18'	216" x 48"	R/TD1/21648	Below	2	\$15,531	\$7,498
20'	240" x 48"	R/TD1/24048	Below	2	\$17,448	\$8,624
22'	264" x 48"	R/TD1/26448	Below	3	\$19,933	\$9,744
24'	288" x 48"	R/TD1/28848	Below	3	\$21,904	\$10,914
26'	312" x 48"	R/TD1/31248	Below	3	\$23,878	\$12,115
28'	336" x 48"	R/TD1/33648	Below	3	\$25,850	\$13,328
30'	360" x 48"	R/TD1/36048	Below	4	\$27,822	\$14,526

EDGE CODES: Tops delivered price includes one edge profile type, either in wood or laminate. Choose from the edge codes below, reference our edge for larger images of profiles.

WOOD: CONTEMPORARY - AO (Oval); AB (Reverse Bevel); AL (Lineal Bevel); AZ (bullnose); AR (Radius); AX (Arc); AE (Eased Lineal) TRADITIONAL - AS (Step Oval); AD (Beaded); AA (Step Radius); AQ (Traditional)

LAMINATE: LV (Lineal PVC); LS (Lineal Self)

Bases	Bases				WOOD/LAMINATE BASES			
				Panel BB5	Rec BC5	Panel/Rec BN5	BF1 Metal T	
Top Size	Model Number	Wood Bases Included	Base Code	List Price	List Price	List Price	List Price	
8'*	R//09648	2	Below	\$1,419	\$1,788	N/A	\$912	
10'*	R//12048	2	Below	\$1,419	\$1,788	N/A	\$1,368	
12'	R//14448	3	Below	\$2,127	\$2,681	\$2,745	\$1,368	
14'	R//16848	3	Below	\$2,127	\$2,681	\$2,745	\$1,825	
16'	R//19248	3	Below	\$2,127	\$2,681	\$2,745	\$1,825	
18'	R//21648	3	Below	\$2,127	\$2,681	\$2,745	\$1,825	
20'	R//24048	4	Below	\$2,837	\$3,574	\$3,718	\$2,280	
22'	R//26448	4	Below	\$2,837	\$3,574	\$3,718	\$2,280	
24'	R//28848	4	Below	\$2,837	\$3,574	\$3,718	\$2,280	
26'	R//31248	5	Below	\$2,837	\$3,574	\$3,718	\$2,737	
28'	R//33648	5	Below	\$3,546	\$4,468	\$4,231	\$2,737	
30'	R//36048	5	Below	\$3,546	\$4,468	\$4,231	\$2,737	

BASE CODES: Bases delivered price includes one wood/laminate or metal base selection.

WOOD: BB5 (Std Panel - 4"); BC5 (Rectangle - 10"); BN5 (Panel/Rectangle)





METAL:	BR1 (Metal T)
	T

GENERAL SPECIFICATIONS:

Tops are 1 3/16" thick. Edges are NII® construction joinery. Wood bases have access doors when ordered with Power/Communication option. Laminates with simulated wood grain will run the length of the table and may or may not match up at table seams.

TOP OPTIONS:

Starburst with 1/4" Powder-Coated Silver or Black Alum. Inlay Inlay Only	•	
Wood Trim Laminate Tops		
Tabletops may be ordered with a laminate inset in any non-premium Wilsonart Laminate.	Model Number R/LIN	no charge
For all power options, see pages 44-50.		

BASE OPTIONS:

Metal InlayModel Number R/BX3 Metal Color: Silver or Black Per Base
Plinth BasePlinth Base
Traditional Molding*Per BaseModel Number R/BX8Molding Color: VariesPer Base

*Not available with drum or half drum bases

ТОР		BASE		OPTIONS		POWER	
1. Model Number	2. Edge Code	3. Finish (See pg. 5)	4. Model Number	5. Finish (See pg. 5)	6. Top Pattern	7. Base Pattern	8. Power
R/TD1/09648	AZ	BC	R/BD5/09648	BC	N/A	R/BX7 - SIL	Pages 46-52



AMERICANA™ 54" W ARC RECTANGLE TOP



Tops			WOOD EDGES	LAMINATE		
					AA, AB, AD, AE, AL, AO, AQ, AR, AS, AX, AZ	LV, LS
Length	Size	Model Number	Top Sections	Edge Code	List Price	List Price
8'	96" x 54"	R/TD1/09654	1	Below	\$6,629	\$3,252
10″	120 x 54"	R/TD1/12054	1	Below	\$8,205	\$4,026
12′	144" x 54"	R/TD1/14454	2	Below	\$10,254	\$4,791
14′	168" x 54"	R/TD1/16854	2	Below	\$13,177	\$5,938
16′	192" x 54"	R/TD1/19254	2	Below	\$15,336	\$8,760
18′	216" x 54"	R/TD1/21654	2	Below	\$17,493	\$8,830
20′	240" x 54"	R/TD1/24054	2	Below	\$20,028	\$9,508
22'	264" x 54"	R/TD1/26454	3	Below	\$21,812	\$10,742
24'	288" x 54"	R/TD1/28854	3	Below	\$23,970	\$11,973
26'	312" x 54"	R/TD1/31254	3	Below	\$26,129	\$13,227
28′	336" x 54"	R/TD1/33654	3	Below	\$28,287	\$14,550
30′	360" x 54"	R/TD1/36054	4	Below	\$30,447	\$15,859

EDGE CODES: Tops delivered price includes one edge profile type, either in wood or laminate. Choose from the edge codes below, reference our edge for larger images of profiles.

WOOD: CONTEMPORARY - AO (Oval); AB (Reverse Bevel); AL (Lineal Bevel); AZ (bullnose); AR (Radius); AX (Arc); AE (Eased Lineal) TRADITIONAL - AS (Step Oval); AD (Beaded); AA (Step Radius); AQ (Traditional)

LAMINATE: LV (Lineal PVC); LS (Lineal Self)

Bases	Bases				WOOD/LAMINATE BASES		
				Panel BB5	Rec BC5	Panel/Rec BN5	BF1 Metal TT
Top Size	Model Number	Wood Bases Included	Base Code	List Price	List Price	List Price	List Price
8′	R//09654	2	Below	\$1,806	\$2,276	N/A	\$966
10'	R//12054	2	Below	\$1,806	\$2,276	N/A	\$1,450
12′	R//14454	3	Below	\$2,660	\$3,352	\$3,099	\$1,450
14′	R//16854	3	Below	\$2,660	\$3,352	\$3,099	\$1,933
16′	R//19254	3	Below	\$2,660	\$3,352	\$3,099	\$1,933
18′	R//21654	3	Below	\$2,660	\$3,352	\$3,099	\$1,933
20'	R//24054	4	Below	\$3,548	\$4,469	\$4,393	\$2,416
22'	R//26454	4	Below	\$3,548	\$4,469	\$4,393	\$2,416
24'	R//28854	4	Below	\$3,548	\$4,469	\$4,393	\$2,416
26′	R//31254	5	Below	\$4,434	\$5,587	\$5,294	\$2,899
28′	R//33654	5	Below	\$4,434	\$5,587	\$5,294	\$2,899
30'	R//36054	5	Below	\$4,434	\$5,587	\$5,294	\$2,899

BASE CODES: Bases delivered price includes one wood/laminate or metal base selection. Choose from the edge codes below, reference our edge for larger images of profiles.

BB5 (Std Panel - 4"); BC5 (Rectangle - 10"); BN5 (Panel/Rectangle) WOOD:





METAL: BF1 (Metal TT)



GENERAL SPECIFICATIONS:

- Tops are 1 3/16" thick. Edges are NII® construction joinery.
- Wood bases have access doors when ordered with Power/Communication option.
- Laminates with simulated wood grain will run the length of the table and may or may not match up at table seams.

TOP OPTIONS:

	with 1/4" Powder-Coated Silver or Black Alum. Inlay y		
Tabletop	im Laminate Tops s may be ordered with a laminate inset in premium Wilsonart Laminate	Model Number R/LIN	no charge
For all po	ower options, see pages 44-50.		
BASE	OPTIONS:		
	Metal InlayModel Number R/BX3	Metal Color: Silver or Black Per	r Base\$282
	Plinth BaseModel Number R/BX6	Plinth Color: Silver or Black Per	r Base\$135
	Traditional Molding*Model Number R/BX8	Molding Color: Varies Per	r Base\$241

ТОР		BASE		OPTIONS		POWER	
1. Model Number	2. Edge Code	3. Finish (See pg. 5)	4. Model Number	5. Finish (See pg. 5)	6. Top Pattern	7. Base Pattern	8. Power
R/TD1/24054	AA	PC	R/BB5/24054	PC	R/SBE	R/BX3 - BL	Pages 46-52



AMERICANA™ 60" W ARC RECTANGLE TOP



Tops				WOOD EDGES	LAMINATE	
					AA, AB, AD, AE, AL, AO, AQ, AR, AS, AX, AZ	LV, LS
Length	Size	Model Number	Top Sections	Base Code	List Price	List Price
8′	96" x 60"	R/TD1/09660	1	Below	\$7,490	\$3,495
10′	120" x 60"	R/TD1/12060	1	Below	\$9,151	\$4,425
12'	144" x 60"	R/TD1/14460	2	Below	\$11,353	\$5,331
14′	168" x 60"	R/TD1/16860	2	Below	\$14,521	\$6,791
16′	192" x 60"	R/TD1/19260	2	Below	\$16,839	\$7,790
18′	216" x 60"	R/TD1/21660	2	Below	\$19,160	\$9,036
20'	240" x 60"	R/TD1/24060	2	Below	\$19,979	\$10,391
22'	264" x 60"	R/TD1/26460	3	Below	\$22,528	\$11,742
24'	288" x 60"	R/TD1/28860	3	Below	\$24,889	\$13,032
26'	312" x 60"	R/TD1/31260	3	Below	\$27,325	\$14,336
28′	336" x 60"	R/TD1/33660	3	Below	\$29,690	\$15,771
30'	360" x 60"	R/TD1/36060	4	Below	\$32,078	\$17,190

EDGE CODES: Tops delivered price includes one edge profile type, either in wood or laminate. Choose from the edge codes below, reference our edge for larger images of profiles.

WOOD: CONTEMPORARY - AO (Oval); AB (Reverse Bevel); AL (Lineal Bevel); AZ (bullnose); AR (Radius); AX (Arc); AE (Eased Lineal) TRADITIONAL - AS (Step Oval); AD (Beaded); AA (Step Radius); AQ (Traditional)

LAMINATE: LV (Lineal PVC); LS (Lineal Self)

Bases				woo	METAL		
				Panel BB5	Rec BC5	Panel/Rec BN5	BF1 Metal TT
Top Size	Model Number	Wood Bases Included	Base Code	List Price	List Price	List Price	List Price
8'	R//09660	2	Below	\$1,806	\$2,276	N/A	\$966
10'	R//12060	2	Below	\$1,806	\$2,276	N/A	\$1,450
12'	R//14460	3	Below	\$2,660	\$3,352	\$3,099	\$1,450
14'	R//16860	3	Below	\$2,660	\$3,352	\$3,099	\$1,933
16'	R//19260	3	Below	\$2,660	\$3,352	\$3,099	\$1,933
18'	R//21660	3	Below	\$2,660	\$3,352	\$3,099	\$1,933
20'	R//24060	4	Below	\$3,548	\$4,469	\$4,393	\$2,416
22'	R//26460	4	Below	\$3,548	\$4,469	\$4,393	\$2,416
24'	R//28860	4	Below	\$3,548	\$4,469	\$4,393	\$2,416
26'	R//31260	5	Below	\$4,434	\$5,587	\$5,294	\$2,899
28'	R//33660	5	Below	\$4,434	\$5,587	\$5,294	\$2,899
30'	R//36060	5	Below	\$4,434	\$5,587	\$5,294	\$2,899

BASE CODES: Bases delivered price includes one wood/laminate or metal base selection.

WOOD: BB5 (Std Panel - 4"); BC5 (Rectangle - 10"); BN5 (Panel/Rectangle)





METAL: BF1 (Metal TT)



GENERAL SPECIFICATIONS:

- Tops are 1 3/16" thick. Edges are NII® construction joinery.
- Wood bases have access doors when ordered with Power/Communication option.
- Laminates with simulated wood grain will run the length of the table and may or may not match up at table seams.

TOP OPTIONS:

	t with 1/4" Powder-Coated Silver or Black Alum. Inlay Model Number R/SBE\$3,014 lyModel Number R/INL\$2,064
Tabletop	rim Laminate Tops os may be ordered with a laminate inset in premium Wilsonart Laminateno charge
For all p	ower options, see pages 44-50.
BASE	E OPTIONS:
	Metal InlayModel Number R/BX3 Metal Color: Silver or Black Per Base
	Plinth BasePlinth BasePlinth Color: Silver or Black Per Base\$135

Traditional Molding*......Per Base......Model Number R/BX8......Molding Color: Varies.....Per Base......Per Base *Not available with drum bases

	ТОР		BASE		OPT	IONS	POWER
1. Model Number	2. Edge Code	3. Finish (See pg. 5)	4. Model Number	5. Finish (See pg. 5)	6. Top Pattern	7. Base Pattern	8. Power
R/TD1/09660	AR	BC	R/BF1/09660	BC	N/A	N/A	Pages 46-52



AMERICANA™ 48"W BOAT TOP (39" ENDS)



Tops WOOD EDGES LAMINATE AA, AB, AD, AE, AL, AO, AQ, AR, AS, AX, AZ List Price Model Number **Top Sections** Edge Code List Price Length Size R/TE1/09648 \$5,423 \$3,066 8' 96" x 48" Below 1 \$7,284 10' 120" x 48" R/TE1/12048 1 Below \$3,701 2 \$9,104 \$4,333 12' 144" x 48" R/TE1/14448 Below \$11,921 14' 168" x 48" R/TE1/16848 2 Below \$5,184 R/TE1/19248 2 \$13,615 16' 192" x 48" Below \$6,589 \$15,531 18' 216" x 48" R/TE1/21648 2 \$7,644 Below \$17,448 20' 240" x 48" R/TE1/24048 2 Below \$8,792 \$19,933 22' 264" x 48' R/TE1/26448 3 \$9,935 Below 24' 288" x 48' R/TE1/28848 3 \$21,904 \$11,027 Below \$23,878 26' 312" x 48" R/TE1/31248 3 \$12,241 Below 28' 336" x 48" R/TE1/33648 3 \$25,850 \$13,467 Below 30' 360" x 48" R/TE1/36048 4 \$27,822 Below \$14,678

EDGE CODES: Tops delivered price includes one edge profile type, either in wood or laminate; Choose from the edge codes below, reference our edge for larger images of profiles.

WOOD: CONTEMPORARY - AO (Oval); AB (Reverse Bevel); AL (Lineal Bevel); AZ (bullnose); AR (Radius); AX (Arc); AE (Eased Lineal) TRADITIONAL - AS (Step Oval); AD (Beaded); AA (Step Radius); AQ (Traditional)

LAMINATE: LV (Lineal PVC); LS (Lineal Self)

Bases				woo	METAL		
20000				Panel BB5	Rec BC5	Panel/Rec BN5	BF1 Metal T
Top Size	Model Number	Wood Bases Included	Base Code	List Price	List Price	List Price	List Price
8'*	R//09648	2	Below	\$1,419	\$1,788	N/A	\$912
10'*	R//12048	2	Below	\$1,419	\$1,788	N/A	\$1,368
12'	R//14448	3	Below	\$2,127	\$3,110	\$2,745	\$1,368
14'	R//16848	3	Below	\$2,127	\$3,110	\$2,745	\$1,825
16'	R//19248	3	Below	\$2,127	\$3,110	\$2,745	\$1,825
18'	R//21648	3	Below	\$2,127	\$3,110	\$2,745	\$1,825
20'	R//24048	4	Below	\$2,837	\$3,574	\$3,718	\$2,280
22'	R//26448	4	Below	\$2,837	\$3,574	\$3,718	\$2,280
24'	R//28848	4	Below	\$2,837	\$3,574	\$3,718	\$2,280
26'	R//31248	5	Below	\$2,837	\$3,574	\$3,718	\$2,737
28'	R//33648	5	Below	\$3,546	\$4,468	\$4,231	\$2,737
30'	R//36048	5	Below	\$3,546	\$4,468	\$4,231	\$2,737

BASE CODES: Bases delivered price includes one wood/laminate or metal base selection.

WOOD: BB5 (Std Panel - 4"); BC5 (Rectangle - 10"); BN5 (Panel/Rectangle)





METAL:	BF1 (Metal T)
	Т

GENERAL SPECIFICATIONS:

- Tops are 1 3/16" thick. Edges are NII® construction joinery.
- Wood bases have access doors when ordered with Power/Communication option.
- Laminates with simulated wood grain will run the length of the table and may or may not match up at table seams.

TOP OPTIONS:

Starburst with 1/4" Powder-Coated Silver or Black Alum. Inlay	Model Number R/SBE	\$3,014
Inlay Only	Model Number R/INL	\$2,064

Wood Trim Laminate Tops

For all power options, see pages 44-50.

BASE OPTIONS:



	ТОР		ВА	BASE OPT		IONS	POWER
1. Model Number	2. Edge Code	3. Finish (See pg. 5)	4. Model Number	5. Finish (See pg. 5)	6. Top Pattern	7. Base Pattern	8. Power
R/TE1/09648	AD	TP	R/BC5/09648	BC	R/SBE	R/BX3 - SIL	Pages 46-52



AMERICANA™ 54"W BOAT TOP (42" ENDS)



Tops				WOOD EDGES	LAMINATE	
					AA, AB, AD, AE, AL, AO, AQ, AR, AS, AX, AZ	LV, LS
Length	Size	Model Number	Top Sections	Edge Code	List Price	List Price
8'	96" x 54"	R/TE1/09654	1	Below	\$6,629	\$3,314
10'	120" x 54"	R/TE1/12054	1	Below	\$8,205	\$4,105
12'	144" x 54"	R/TE1/14454	2	Below	\$10,254	\$4,883
14'	168" x 54"	R/TE1/16854	2	Below	\$13,177	\$6,053
16'	192" x 54"	R/TE1/19254	2	Below	\$15,336	\$7,302
18'	216" x 54"	R/TE1/21654	2	Below	\$17,493	\$8,444
20'	240" x 54"	R/TE1/24054	2	Below	\$20,028	\$9,711
22'	264" x 54"	R/TE1/26454	3	Below	\$21,812	\$10,971
24'	288" x 54"	R/TE1/28854	3	Below	\$23,970	\$12,300
26'	312" x 54"	R/TE1/31254	3	Below	\$26,129	\$13,653
28'	336" x 54"	R/TE1/33654	3	Below	\$28,287	\$15,019
30'	360" x 54"	R/TE1/36054	4	Below	\$30,447	\$16,370

EDGE CODES: Tops delivered price includes one edge profile type, either in wood or laminate; choose from the edge codes below, reference our edge for larger images of profiles.

WOOD: CONTEMPORARY - AO (Oval); AB (Reverse Bevel); AL (Lineal Bevel); AZ (bullnose); AR (Radius); AX (Arc); AE (Eased Lineal) TRADITIONAL - AS (Step Oval); AD (Beaded); AA (Step Radius); AQ (Traditional)

LAMINATE: LV (Lineal PVC); LS (Lineal Self)

Bases				woo	WOOD/LAMINATE BASES		
				Panel BB5	Rec BC5	Panel/Rec BN5	BF1 Metal TT
Top Size	Model Number	Wood Bases Included	Base Code	List Price	List Price	List Price	List Price
8'	R//09654	2	Below	\$1,806	\$2,276	N/A	\$966
10'	R//12054	2	Below	\$1,806	\$2,276	N/A	\$1,450
12'	R//14454	3	Below	\$2,660	\$3,352	\$3,099	\$1,450
14'	R//16854	3	Below	\$2,660	\$3,352	\$3,099	\$1,933
16'	R//19254	3	Below	\$2,660	\$3,352	\$3,099	\$1,933
18'	R//21654	3	Below	\$2,660	\$3,352	\$3,099	\$1,933
20'	R//24054	4	Below	\$3,548	\$4,469	\$4,393	\$2,416
22'	R//26454	4	Below	\$3,548	\$4,469	\$4,393	\$2,416
24'	R//28854	4	Below	\$3,548	\$4,469	\$4,393	\$2,416
26'	R//31254	5	Below	\$4,434	\$5,587	\$5,294	\$2,899
28'	R//33654	5	Below	\$4,434	\$5,587	\$5,294	\$2,899
30'	R//36054	5	Below	\$4,434	\$5,587	\$5,294	\$2,899

BASE CODES: Bases delivered price includes one wood/laminate or metal base selection.

WOOD: BB5 (Std Panel - 4"); BC5 (Rectangle - 10"); BN5 (Panel/Rectangle)





METAL: BF1 (Metal TT)



GENERAL SPECIFICATIONS:

- Tops are 1 3/16" thick. Edges are NII® construction joinery.
- Wood bases have access doors when ordered with Power/Communication option.
- Laminates with simulated wood grain will run the length of the table and may or may not match up at table seams.

TOP OPTIONS:

Starburst with 1/4" Powder-Coated Silver or Black Alum. Inlay	Model Number R/SBE	\$3,014
Inlay Only	Model Number R/INL	\$2,064

For all power options, see pages 44-50.

BASE OPTIONS:



*Not available with drum or half drum bases

	TOP BASE		OPTIONS		POWER		
1. Model Number	2. Edge Code	3. Finish (See pg. 5)	4. Model Number	5. Finish (See pg. 5)	6. Top Pattern	7. Base Pattern	8. Power
R/TE1/16854	AA	ΥP	R/BM5/16854	GP	R/SBE	N/A	Pages 46-52



AMERICANA™ 60"W BOAT TOP (44" ENDS)



Tops				WOOD EDGES	LAMINATE	
					AA, AB, AD, AE, AL, AO, AQ, AR, AS, AX, AZ	LV, LS
Length	Size	Model Number	Top Sections	Edge Code	List Price	List Price
8'	96" x 60"	R/TE1/09660	1	Below	\$7,490	\$3,564
10'	120" x 60"	R/TE1/12060	1	Below	\$9,151	\$4,510
12'	144" x 60"	R/TE1/14460	2	Below	\$11,353	\$5,433
14'	168" x 60"	R/TE1/16860	2	Below	\$14,521	\$6,923
16'	192" x 60"	R/TE1/19260	2	Below	\$16,839	\$8,010
18'	216" x 60"	R/TE1/21660	2	Below	\$19,160	\$9,242
20'	240" x 60"	R/TE1/24060	2	Below	\$19,979	\$10,629
22'	264" x 60"	R/TE1/26460	3	Below	\$22,528	\$12,010
24'	288" x 60"	R/TE1/28860	3	Below	\$24,889	\$13,572
26'	312" x 60"	R/TE1/31260	3	Below	\$27,325	\$15,065
28'	336" x 60"	R/TE1/33660	3	Below	\$29,690	\$16,572
30'	360" x 60"	R/TE1/36060	4	Below	\$32,078	\$18,800

EDGE CODES: Tops delivered price includes one edge profile type, either in wood or laminate. Choose from the edge codes below, reference our edge for larger images of profiles.

WOOD: CONTEMPORARY - AO (Oval); AB (Reverse Bevel); AL (Lineal Bevel); AZ (bullnose); AR (Radius); AX (Arc); AE (Eased Lineal) TRADITIONAL - AS (Step Oval); AD (Beaded); AA (Step Radius); AQ (Traditional)

LAMINATE: LV (Lineal PVC); LS (Lineal Self)

Bases				woo	WOOD/LAMINATE BASES			
				Panel BB5	Rec BC5	Panel/Rec BN5	BF1 Metal TT	
Top Size	Model Number	Wood Bases Included	Base Code	List Price	List Price	List Price	List Price	
8'	R//09660	2	Below	\$1,806	\$2,276	N/A	\$966	
10'	R//12060	2	Below	\$1,806	\$2,276	N/A	\$1,450	
12'	R//14460	3	Below	\$2,660	\$3,352	\$3,099	\$1,450	
14'	R//16860	3	Below	\$2,660	\$3,352	\$3,099	\$1,933	
16'	R//19260	3	Below	\$2,660	\$3,352	\$3,099	\$1,933	
18'	R//21660	3	Below	\$2,660	\$3,352	\$3,099	\$1,933	
20'	R//24060	4	Below	\$3,548	\$4,469	\$4,393	\$2,416	
22'	R//26460	4	Below	\$3,548	\$4,469	\$4,393	\$2,416	
24'	R//28860	4	Below	\$3,548	\$4,469	\$4,393	\$2,416	
26'	R//31260	5	Below	\$4,434	\$5,587	\$5,294	\$2,899	
28'	R//33660	5	Below	\$4,434	\$5,587	\$5,294	\$2,899	
30'	R//36060	5	Below	\$4,434	\$5,587	\$5,294	\$2,899	

BASE CODES: Bases delivered price includes one wood/laminate or metal base selection.

WOOD: BB5 (Std Panel); BC5 (Rectangle); BN5 (Panel/Rectangle)





METAL: BF1 (Metal TT)



GENERAL SPECIFICATIONS:

- Tops are 1 3/16" thick. Edges are NII® construction joinery.
- Wood bases have access doors when ordered with Power/Communication option.
- Laminates with simulated wood grain will run the length of the table and may or may not match up at table seams.

TOP OPTIONS:

Starburst with 1/4" Powder-Coated Silver or Black Alum. Inlay Model Number R/SBE.	\$3,014
Inlay Only Model Number R/INL	\$2,063060

Wood Trim Laminate Tops

For all power options, see pages 44-50.

BASE OPTIONS:



ТОР			BASE		OPTIONS		POWER
1. Model Number	2. Edge Code	3. Finish (See pg. 5)	4. Model Number	5. Finish (See pg. 5)	6. Top Pattern	7. Base Pattern	8. Power
R/TE1/31260	AX	DC	R/BH5/31260	DC	R/INL	R/BX7 - BL	Pages 46-52



AMERICANA™ 48"W RACETRACK TOP



Торѕ					WOOD EDGES	LAMINATE
					AA, AB, AD, AE, AL, AO, AQ, AR, AS, AX, AZ	LV, LS
Length	Size	Model Number	Top Sections	Edge Code	List Price	List Price
8'	96" x 48"	R/TG1/09648	1	Below	\$5,533	\$3,095
10'	120" x 48"	R/TG1/12048	1	Below	\$7,433	\$3,737
12'	144" x 48"	R/TG1/14448	2	Below	\$9,285	\$4,376
14'	168" x 48"	R/TG1/16848	2	Below	\$12,161	\$5,246
16'	192" x 48"	R/TG1/19248	2	Below	\$13,886	\$6,654
18'	216" x 48"	R/TG1/21648	2	Below	\$15,840	\$7,719
20'	240" x 48"	R/TG1/24048	2	Below	\$17,796	\$8,877
22'	264" x 48"	R/TG1/26448	3	Below	\$20,930	\$10,030
24'	288" x 48"	R/TG1/28848	3	Below	\$23,001	\$11,234
26'	312" x 48"	R/TG1/31248	3	Below	\$25,071	\$12,470
28'	336" x 48"	R/TG1/33648	3	Below	\$27,143	\$13,718
30'	360" x 48"	R/TG1/36048	4	Below	\$29,215	\$14,952

EDGE CODES: Tops delivered price includes one edge profile type, either in wood or laminate. Choose from the edge codes below, reference our edge for larger images of profiles.

WOOD: CONTEMPORARY - AO (Oval); AB (Reverse Bevel); AL (Lineal Bevel); AZ (bullnose); AR (Radius); AX (Arc); AE (Eased Lineal) TRADITIONAL - AS (Step Oval); AD (Beaded); AA (Step Radius); AQ (Traditional)

LAMINATE: LV (Lineal PVC); LS (Lineal Self)

Bases				WOOD/LAMINATE BASES			METAL
				Panel BB5	Rec BC5	Panel/Rec BN5	BF1 Metal T
Top Size	Model Number	Wood Bases Included	Base Code	List Price	List Price	List Price	List Price
8'*	R//09648	2	Below	\$1,419	\$1,788	N/A	\$912
10'*	R//12048	2	Below	\$1,419	\$1,788	N/A	\$1,368
12'	R//14448	3	Below	\$2,127	\$2,681	\$2,745	\$1,368
14'	R//16848	3	Below	\$2,127	\$2,681	\$2,745	\$1,825
16'	R//19248	3	Below	\$2,127	\$2,681	\$2,745	\$1,825
18'	R//21648	3	Below	\$2,127	\$2,681	\$2,745	\$1,825
20'	R//24048	4	Below	\$2,837	\$3,574	\$3,718	\$2,280
22'	R//26448	4	Below	\$2,837	\$3,574	\$3,718	\$2,280
24'	R//28848	4	Below	\$2,837	\$3,574	\$3,718	\$2,280
26'	R//31248	5	Below	\$2,837	\$3,574	\$3,718	\$2,737
28'	R//33648	5	Below	\$3,546	\$5,183	\$4,231	\$2,737
30'	R//36048	5	Below	\$3,546	\$5,183	\$4,231	\$2,737

BASE CODES: Bases delivered price includes one wood/laminate or metal base selection.

reference our edge for larger images of profiles.

WOOD: BB5 (Std Panel); BC5 (Rectangle); BN5 (Panel/Rectangle)





GENERAL SPECIFICATIONS:

- Tops are 1 3/16" thick. Edges are NII® construction joinery.
- Wood bases have access doors when ordered with Power/Communication option.
- Laminates with simulated wood grain will run the length of the table and may or may not match up at table seams.

TOP OPTIONS:

	vith 1/4" Powder-Coated Black Silver or Alum. Inlay Model Number R/SBE\$3,014
Inlay Only.	
Tabletops	n Laminate Tops may be ordered with a laminate inset in remium Wilsonart Laminateno charge
For all pov	ver options, see pages 44-50.
BASE	OPTIONS:
	Metal Inlay Model Number R/BX3 Metal Color: Silver or Black Per Base
	Plinth Base
	Traditional Molding*Per Base

Example for How to Order

*Not available with drum bases

ТОР		BASE		OPTIONS		POWER	
1. Model Number	2. Edge Code	3. Finish (See pg. 5)	4. Model Number	5. Finish (See pg. 5)	6. Top Pattern	7. Base Pattern	8. Power
R/TG1/09648	AX	NC	R/BB5/09648	NC	R/SBE	R/BX8	Pages 46-52



AMERICANA™ 54"W RACETRACK TOP



Tops					WOOD EDGES	LAMINATE
					AA, AB, AD, AE, AL, AO, AQ, AR, AS, AX, AZ	LV, LS
Length	Size	Model Number	Top Sections	Base Code	List Price	List Price
8'	96" x 54"	R/TG1/09654	1	Below	\$6,960	\$3,346
10'	120" x 54"	R/TG1/12054	1	Below	\$8,615	\$4,145
12'	144" x 54"	R/TG1/14454	2	Below	\$10,767	\$4,930
14'	168" x 54"	R/TG1/16854	2	Below	\$13,836	\$6,111
16'	192" x 54"	R/TG1/19254	2	Below	\$16,102	\$7,369
18'	216" x 54"	R/TG1/21654	2	Below	\$18,369	\$8,549
20'	240" x 54"	R/TG1/24054	2	Below	\$21,028	\$9,832
22'	264" x 54"	R/TG1/26454	3	Below	\$22,902	\$11,108
24'	288" x 54"	R/TG1/28854	3	Below	\$25,170	\$12,441
26'	312" x 54"	R/TG1/31254	3	Below	\$27,434	\$13,810
28'	336" x 54"	R/TG1/33654	3	Below	\$29,702	\$15,191
30'	360" x 54"	R/TG1/36054	4	Below	\$31,968	\$16,559

EDGE CODES: Tops delivered price includes one edge profile type, either in wood or laminate. Choose from the edge codes below, reference our edge for larger images of profiles.

WOOD: CONTEMPORARY - AO (Oval); AB (Reverse Bevel); AL (Lineal Bevel); AZ (bullnose); AR (Radius); AX (Arc); AE (Eased Lineal) TRADITIONAL - AS (Step Oval); AD (Beaded); AA (Step Radius); AQ (Traditional)

LAMINATE: LV (Lineal PVC); LS (Lineal Self)

Bases				woo	WOOD/LAMINATE BASES		
				Panel BB5	Rec BC5	Panel/Rec BN5	BF1 Metal TT
Top Size	Model Number	Wood Bases Included	Base Code	List Price	List Price	List Price	List Price
8'	R//09654	2	Below	\$1,806	\$2,276	N/A	\$966
10'	R//12054	2	Below	\$1,806	\$2,276	N/A	\$1,450
12'	R//14454	3	Below	\$3,352	\$3,352	\$3,099	\$1,450
14'	R//16854	3	Below	\$3,352	\$3,352	\$3,099	\$1,933
16'	R//19254	3	Below	\$3,352	\$3,352	\$3,099	\$1,933
18'	R//21654	3	Below	\$3,352	\$3,352	\$3,099	\$1,933
20'	R//24054	4	Below	\$3,548	\$4,469	\$4,393	\$2,416
22'	R//26454	4	Below	\$3,548	\$4,469	\$4,393	\$2,416
24'	R//28854	4	Below	\$3,548	\$4,469	\$4,393	\$2,416
26'	R//31254	5	Below	\$4,434	\$5,587	\$5,294	\$2,899
28'	R//33654	5	Below	\$4,434	\$5,587	\$5,294	\$2,899
30'	R//36054	5	Below	\$4,434	\$5,587	\$5,294	\$2,899

BASE CODES: Bases delivered price includes one wood/laminate or metal base selection

WOOD: BB5 (Std Panel - 4"); BC5 (Rectangle - 10"); BN5 (Panel/Rectangle)





METAL: BF1 (Metal TT)



GENERAL SPECIFICATIONS:

- Tops are 1 3/16" thick. Edges are NII® construction joinery.
- Wood bases have access doors when ordered with Power/Communication option.
- Laminates with simulated wood grain will run the length of the table and may or may not match up at table seams.

TOP OPTIONS:

Starburst with 1/4" Powder-Coated Silver or Black Alum. Inlay Model Number R/SBE	\$3,014
Inlay Only Model Number R/INL	\$2,064

Wood Trim Laminate Tops

For all power options, see pages 44-50.

BASE OPTIONS:



ТОР			BASE		OPTIONS		POWER
1. Model Number	2. Edge Code	3. Finish (See pg. 5)	4. Model Number	5. Finish (See pg. 5)	6. Top Pattern	7. Base Pattern	8. Power
R/TG1/12054	AB	BC	R/BM5/12054	BC	N/A	R/BX6 - BL	Pages 46-52



AMERICANA™ 60"W RACETRACK TOP



Tops					WOOD EDGES	LAMINATE
_					AA, AB, AD, AE, AL, AO, AQ, AR, AS, AX, AZ	LV, LS
Length	Size	Model Number	Top Sections	Edge Code	List Price	List Price
8'	96" x 60"	R/TG1/09660	1	Below	\$7,640	\$3,595
10'	120" x 60"	R/TG1/12060	1	Below	\$9,609	\$4,553
12'	144" x 60"	R/TG1/14460	2	Below	\$11,923	\$5,485
14'	168" x 60"	R/TG1/16860	2	Below	\$15,246	\$6,988
16'	192" x 60"	R/TG1/19260	2	Below	\$17,681	\$8,085
18'	216" x 60"	R/TG1/21660	2	Below	\$20,117	\$9,376
20'	240" x 60"	R/TG1/24060	2	Below	\$20,979	\$10,784
22'	264" x 60"	R/TG1/26460	3	Below	\$23,653	\$12,186
24'	288" x 60"	R/TG1/28860	3	Below	\$26,135	\$13,648
26'	312" x 60"	R/TG1/31260	3	Below	\$28,691	\$15,150
28'	336" x 60"	R/TG1/33660	3	Below	\$31,176	\$16,664
30'	360" x 60"	R/TG1/36060	4	Below	\$33,683	\$18,164

EDGE CODES: Tops delivered price includes one edge profile type, either in wood or laminate. Choose from the edge codes below, reference our edge for larger images of profiles.

WOOD: CONTEMPORARY - AO (Oval); AB (Reverse Bevel); AL (Lineal Bevel); AZ (bullnose); AR (Radius); AX (Arc); AE (Eased Lineal) TRADITIONAL - AS (Step Oval); AD (Beaded); AA (Step Radius); AQ (Traditional)

LAMINATE: LV (Lineal PVC); LS (Lineal Self)

Bases				WOOD/LAMINATE BASES			METAL
Dases				Panel BB5	Rec BC5	Panel/Rec BN5	BF1 Metal TT
Top Size	Model Number	Wood Bases Included	Base Code	List Price	List Price	List Price	List Price
8'	R//09660	2	Below	\$1,806	\$2,276	N/A	\$966
10'	R//12060	2	Below	\$1,806	\$2,276	N/A	\$1,450
12'	R//14460	3	Below	\$2,660	\$3,352	\$3,099	\$1,450
14'	R//16860	3	Below	\$2,660	\$3,352	\$3,099	\$1,933
16'	R//19260	3	Below	\$2,660	\$3,352	\$3,099	\$1,933
18'	R//21660	3	Below	\$2,660	\$3,352	\$3,099	\$1,933
20'	R//24060	4	Below	\$3,548	\$4,469	\$4,393	\$2,416
22'	R//26460	4	Below	\$3,548	\$4,469	\$4,393	\$2,416
24'	R//28860	4	Below	\$3,548	\$4,469	\$4,393	\$2,416
26'	R//31260	5	Below	\$4,434	\$5,587	\$5,294	\$2,899
28'	R//33660	5	Below	\$4,434	\$5,587	\$5,294	\$2,899
30'	R//36060	5	Below	\$4,434	\$5,587	\$5,294	\$2,899

BASE CODES: Bases delivered price includes one wood/laminate or metal base selection

WOOD: BB5 (Std Panel - 4"); BC5 (Rectangle - 10"); BN5 (Panel/Rectangle)





METAL: BF1 (Metal TT)



GENERAL SPECIFICATIONS:

- Tops are 1 3/16" thick. Edges are NII® construction joinery.
- Wood bases have access doors when ordered with Power/Communication option.
- Laminates with simulated wood grain will run the length of the table and may or may not match up at table seams.

TOP OPTIONS:

Starburst with 1/4" Powder-Coated Silver or Black Alum. Inlay	. Model Number R/SBE	\$3,014
Inlay Only	. Model Number R/INL	\$2,064

Wood Trim Laminate Tops

For all power options, see pages 44-50.

BASE OPTIONS:



*Not available with drum bases

тор			BASE		OPTIONS		POWER
1. Model Number	2. Edge Code	3. Finish (See pg. 5)	4. Model Number	5. Finish (See pg. 5)	6. Top Pattern	7. Base Pattern	8. Power
R/TH1/09660	AZ	DM	R/BH5/09660	DM	R/INL	R/BX3 - SIL	Pages 46-52



AMERICANA™ VIEWPOINT TOP

Ends are 30"w and 60"w



Tops			WOOD EDGES	LAMINATE		
					AA, AB, AD, AE, AL, AO, AQ, AR, AS, AX, AZ	LV, LS
Length	Size	Model Number	Top Sections	Edge Code	List Price	List Price
8'	96" x 60"	R/TH1/09660	1	Below	\$7,103	\$5,235
10'	120" x 60"	R/TH1/12060	1	Below	\$8,727	\$5,447
12'	144" x 60"	R/TH1/14460	2	Below	\$10,992	\$5,758
14'	168" x 60"	R/TH1/16860	2	Below	\$14,024	\$7,338
16'	192" x 60"	R/TH1/19260	2	Below	\$15,745	\$8,491
18'	216" x 60"	R/TH1/21660	2	Below	\$17,999	\$9,848
20'	240" x 60"	R/TH1/24060	2	Below	\$20,004	\$11,327

EDGE CODES: Tops delivered price includes one edge profile type, either in wood or laminate. Choose from the edge codes below, reference our edge for larger images of profiles.

WOOD: CONTEMPORARY - AO (Oval); AB (Reverse Bevel); AL (Lineal Bevel); AZ (bullnose); AR (Radius); AX (Arc); AE (Eased Lineal) TRADITIONAL - AS (Step Oval); AD (Beaded); AA (Step Radius); AQ (Traditional)

LAMINATE: LV (Lineal PVC); LS (Lineal Self)

Bases				woo	METAL		
				Panel BB5	Rec BC5	Panel/Rec BN5	BF1 Metal TT
Top Size	Model Number	Wood Bases Included	Base Code	List Price	List Price	List Price	List Price
8'	R//09660	2	Below	\$1,806	\$2,276	N/A	\$966
10'	R//12060	2	Below	\$1,806	\$2,276	N/A	\$1,450
12'	R//14460	3	Below	\$2,660	\$3,352	\$3,099	\$1,450
14'	R//16860	3	Below	\$2,660	\$3,352	\$3,099	\$1,933
16'	R//19260	3	Below	\$2,660	\$3,352	\$3,099	\$1,933
18'	R//21660	3	Below	\$2,660	\$3,352	\$3,099	\$1,933
20'	R//24060	4	Below	\$3,548	\$4,469	\$4,393	\$2,416

BASE CODES: Bases delivered price includes one wood/laminate or metal base selection

WOOD:

BB5 (Std Panel - 4"); BC5 (Rectangle - 10"); BN5 (Panel/Rectangle)



METAL: BF1 (Metal TT)

Ш



GENERAL SPECIFICATIONS:

- Tops are 1 3/16" thick. Edges are NII® construction joinery.
- Wood bases have access doors when ordered with Power/Communication option.
- Laminates with simulated wood grain will run the length of the table and may or may not match up at table seams.

TOP OPTIONS:

	t with 1/4" Powder-Coated Silver or Black Alum. Inlay Model Number R/SBE\$3,014 yModel Number R/INL\$2,064
Tabletop	im Laminate Tops is may be ordered with a laminate inset in premium Wilsonart Laminateno charge
For all po	ower options, see pages 44-50.
BASE	OPTIONS:
	Metal Inlay Model Number R/BX3 Metal Color: Silver or Black Per Base
	Plinth BaseBlack Per Base



ТОР			BASE		OPTIONS		POWER
1. Model Number	2. Edge Code	3. Finish (See pg. 7)	4. Model Number	5. Finish (See pg. 7)	6. Top Pattern	7. Base Pattern	8. Power
R/TH1/09660	AZ	DM	R/BH5/09660	DM	R/INL	R/BX3 - SIL	Pages 46-52



AMERICANA™ MOBILE MULTI PURPOSE TABLES



Rectangular

Tops		EDGES		
			WOOD AE	LAMINATE LV
Top Size	Model Number	Edge Code	List Price	List Price
24" x 42"	R/TMG/02442	AE or LV	\$1,111	\$1,149
24" x 48"	R/TMG/02448	AE or LV	\$1,284	\$1,328
24" x 60"	R/TMG/02460	AE or LV	\$1,514	\$1,567
24" x 72"	R/TMG/02472	AE or LV	\$1,742	\$1,804
30" x 48"	R/TMG/03048	AE or LV	\$1,439	\$1,489
30" x 60"	R/TMG/03060	AE or LV	\$1,692	\$1,751
30" x 72"	R/TMG/03072	AE or LV	\$1,947	\$2,015
36" x 60"	R/TMG/03660	AE or LV	\$1,870	\$1,935
36" x 72"	R/TMG/03672	AE or LV	\$2,149	\$2,224

EDGE CODES: Tops delivered price includes one edge profile type, either in wood or laminate. Choose from the edge codes below, reference our edge for larger images of profiles.

WOOD:AE (Eased Lineal)LAMINATE:LV (Lineal PVC)

Metal Bases		T - LEG		C – LEG			HEIGHT ADJUSTABLE
		Casters	Levelers	Casters	Levelers	Flip Top Casters	Height Adj.
		BG1	BL1	BK1	BP1	BE1	COMING
Top Size	Model Number	List Price	List Price				
24"W	R//02472	\$605	\$531	\$605	\$531	\$1,117	CALL
30"W	R//03072	\$637	\$563	\$637	\$563	\$1,143	CALL
36″W	R//03672	\$637	\$563	N/A	N/A	N/A	CALL

BASE CODES: Bases delivered price includes one metal base selection. Choose from the base codes below, reference our edge for larger images of profiles.

METAL BASES

T-LEG:





GENERAL SPECIFICATIONS:

- 5. Tops are 1 3/16" thick. Edges are NII® construction joinery.
- 6. Wood bases have access doors when ordered with Power/Communication option.
- 7. Laminates with simulated wood grain will run the length of the table and may or may not match up at table seams.

MODESTY PANEL – 7 ½" H					
Table Size	Model Number	Price			
42″	R/MP1/0042	\$550			
48″	R/MP1/0048	\$741			
60″	R/MP1/0060	\$900			
72″	R/MP1/0072	\$1,055			

For all power options, see pages 44-50.


Ganging Plates	Model Number R/GCM	\$161
Under Table Wire Mold	Model Number R/WIR/01	\$51
Leg Wire Mold	Model Number R/WIR/02	\$102

ТОР			BASE		POWER			
1. Model Number	2. Edge Code	3. Finish (See pg. 5)	4. Model Number	5. Modesty Panel	6. Ganging Plates	7. Under Table Mold	8. Leg Mold	9. Power
R/TMG/03060	AE	LM	R/BP1/03072	R/PM1/0060	R/GCM		See pgs. 56 - 62	Pages 46-52

NEVERS MEETING LINK[™]

Nevers offers pre-configured Meeting Link[™] solutions for all tables. This is an easy, trouble free method to specify power, data, voice and AV connections. Nevers proprietary technology centers use modular power connectors, are daisy chainable and are ideal for all installations where multiple electrical outlets connect to a single power infeed. They are available in single or multiple circuits. It is listed as a manufacturers' wiring system under UL standard 183.





Technology centers are installed in the table base system before the top is placed on. This provides a convenient, well-lit work area.



Power, data, voice and AV cables come through the floor box to feed the entire table.



When ordered with power option, all wood bases receive an access door. All wood bases have cutouts in the bottom to accommodate floor core monuments and offer a spacious open cavity for cable routing and storage.



The infeed snaps into the power block of the first technology center. The power blocks come pre- installed in the technology centers from the factory. There are four connection points on each power block, this allows for the infeed and jumpers to daisy chain multiple power blocks.



Jumpers allow multiple technology centers to be connected (daisy chain) together using a single power feed.









Receptacles simply snap in with a positive locking tab feature that assures positive contact to the power blocks. Receptacles are labeled I, II, III and IV to denote which circuit the receptacle is keyed for. Nevers ships Circuit I receptacles as standard.

Duplex receptacles can be installed on both sides of the power block; this allows for equipment to be plugged in and mounted underneath the table. Additional duplexes must be ordered, see page 62 for ordering information.

Each technology center comes standard with decora style openings for telecom plates with data, voice and AV ports. Nevers technology centers come standard with generic adaptor plates and connecting adaptor jacks that accept most common data and voice ports.

The technology center doors come pre-installed from the factory. The tabletop is placed on the base system after the technology integration is complete. This prevents damage to the tabletop attributable to third party contractors.

NEVERS MEETING LINK: HOW TO ORDER

Step One: Determine your power/data/voice/AV requirements.

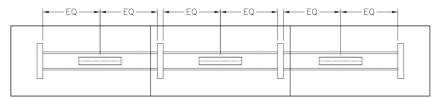
Heavy Capacity: PV1 - provides 1 outlet for every 1-2 people.

Medium Capacity: PV2 - provides 1 outlet for every 2-3 people.

Light Capacity: PV3 - provides outlet for every 3-4 people.

Step Two: Determine the quantity of technology centers required for your table.

Nevers Meeting Link[™] technology centers are positioned centered between the bases. If your table has 3 bases, you will need 2 technology centers, 4 bases needs 3 technology centers, etc.



Step Three: Choose your door type and metal color.

Door Type Options: Metal or Wood

*Grain direction on wood doors will run opposite of the grain on the tabletop.

Metal Color Options: Silver or Black



Door Type: Metal Door Type: Metal Metal Color: Silver Metal Color: Black

Step Four: Choose your infeed type.



Multiple Circuit Hardwire: Activates all four circuits and has a flexible conduit. This must be installed by a certified electrician. (UL Listed)

Single Circuit Plug In: Activates only circuit I and has a 52" cord that plugs into a standard

120V/20A outlet. (UL Recognized)

Note: The maximum quantity of receptacles that Nevers ships per circuit is 12. If you require more receptacles, a second single circuit plug-in infeed or a multiple circuit hardwire infeed must be used.

City of Chicago: For the city of Chicago, Nevers offers a metal junction box and mounting bracket to replace the power block and allow the technology centers to be hardwired in the channel. All other electrical wiring and receptacles must be furnished separately by your electrician.

Note: Other metropolitan areas may have special electrical requirements as well. Nevers recommends consulting a local electrical contractor for proper code compliance information.

Step Five: Determine if you have any additional power/data/voice/AV requirements.

Additional infeeds, duplex receptacles, telecom plates and grommets can be found on page 62.



Note: Nevers recommends consulting an audio/visual (AV) integrator for assistance with data/voice planning.



NEVERS MEETING LINK[™]: SYSTEMS

Preconfigured Meeting Link[™] System 1: Heavy Capacity

Technology Center Dimensions: 32"(L) x 6"(W)


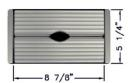


Table Length	Model Number	Number of Technology Centers	Electrical Outlets	Voice, Data and AV Port Capacity	List Price
96"	R/PV1/01	1	8	12	\$2,703
120"	R/PV1/01	1	8	12	\$2,703
144"	R/PV1/02	2	16	24	\$5,404
168"	R/PV1/02	2	16	24	\$5,404
192"	R/PV1/02	2	16	24	\$5,404
216"	R/PV1/02	2	16	24	\$5,404
240"	R/PV1/03	3	24	36	\$8,108
264"	R/PV1/03	3	24	36	\$8,108
288"	R/PV1/03	3	24	36	\$8,108
x 312"	R/PV1/04	4	32	48	\$10,811
x 336"	R/PV1/04	4	32	48	\$10,811
x 360"	R/PV1/04	4	32	48	\$10,811

Preconfigured Meeting Link[™] System 2: Medium Capacity

Technology Center Dimensions: 12"(L) x 6"(W)

Table Length	Model Number	Number of Technology Centers	Electrical Outlets	Voice, Data and AV Port Capacity	List Price
96"	R/PV2/01	1	4	6	\$1,514
120"	R/PV2/01	1	4	6	\$1,514
144"	R/PV2/02	2	8	12	\$3,026
168"	R/PV2/02	2	8	12	\$3,026
192"	R/PV2/02	2	8	12	\$3,026
216"	R/PV2/02	2	8	12	\$3,026
240"	R/PV2/03	3	12	18	\$4,541
264"	R/PV2/03	3	12	18	\$4,541
288"	R/PV2/03	3	12	18	\$4,541
312"	R/PV2/04	4	16	24	\$6,053
336"	R/PV2/04	4	16	24	\$6,053
360"	R/PV2/04	4	16	24	\$6,053



General Information

The number of outlets referenced is accessible through the tabletop access doors. If more outlets are needed, additional duplex receptacles can be ordered and easily installed in the power blocks on the outside of the channel beneath the tabletop. The maximum number of outlets is increased to twice the quantity referenced above. Contact customer service at 800.242.2443.

PRECONFIGURED MEETING LINK[™] SYSTEMS (CONT.)

Preconfigured Meeting Link[™] System 3: Light Capacity

Technology Center Dimensions: 8"(L) x 6"(W)

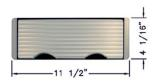
Table Length	Model Number	Number of Technology Centers	Electrical Outlets	Voice, Data and AV Port Capacity	List Price
96"	R/PV3/01	1	2	4	\$785
120"	R/PV3/01	1	2	4	\$785
144"	R/PV3/02	2	4	8	\$1,570
168"	R/PV3/02	2	4	8	\$1,570
192"	R/PV3/02	2	4	8	\$1,570
216"	R/PV3/02	2	4	8	\$1,570
240"	R/PV3/03	3	6	12	\$2,440
264"	R/PV3/03	3	6	12	\$2,440
288"	R/PV3/03	3	6	12	\$2,440
312"	R/PV3/04	4	8	16	\$3,141
336"	R/PV3/04	4	8	16	\$3,141
360"	R/PV3/04	4	8	16	\$3,141



Preconfigured Meeting Link[™] System 5

Technology Center Dimensions: 12"(L) x 6"(W)

Model Number	Number of Technology Centers	Electrical Outlets	Voice, Data and AV Port Capacity	List Price
R/PV5/01	1	2	6	\$1,073
R/PV5/02	2	4	12	\$2,146
R/PV5/03	3	6	18	\$3,219
R/PV5/04	4	8	24	\$4,292
R/PV5/05	5	10	30	\$5,365
R/PV5/06	6	12	36	\$6,438
R/PV5/07	7	14	42	\$7,511
R/PV5/08	8	16	48	\$8,583
R/PV5/09	9	18	54	\$9,657
R/PV5/10	10	20	60	\$10,729



Power Center 3

8 5/16"L x 4 7/16"W

Model Number	Number of Technology Centers	Electrical Outlets	Voice, Data and AV Port Capacity	List Price
R/PC3/01	1	2	2	\$633

Features:

- Flush mounted
- Flip-up lid with one touch open and close
- (2) 15-amp simplex receptacles (outlets)
- Locations for (2) customer supplied voice/data connections
- 6' grounded cord with plug
- Unit is UL listed and CSA certified * Daisy chaining units, hardwired units and longer cords available, please contact customer service for pricing 800.242.2443

Please specify color: Silver only

Power Center 4

51/4"(L) x 41/4"(W)

Model Number	Number of Technology Centers	Electrical Outlets	Voice, Data and AV Port Capacity	List Price
R/PC4/AA	1	2	0	\$569
R/PC4/BB	1	1	1	\$546

Features:

- Flush mounted
- Flip-up lid with one touch open and close
- AA model contains (2) 15-amp simplex receptacles (outlets) only
- BB model contains (1) 15-amp simplex receptacle (outlet) and
- (1) location for customer supplied voice/data connection
 6' grounded cord with plug
- Unit is UL listed and CSA certified

*Daisy chaining units, hardwired units and longer cords available, please contact customer service for pricing 800.242.2443

Please specify color: Black, silver, brass or bronze

Power Center 6

5 5/8"L x 3 3/8"W

Model Number	Number of Technology Centers	Electrical Outlets	Voice, Data and AV Port Capacity	List Price
R/PC6/AA	1	2	0	\$557
R/PC6/BB	1	2	2	\$657
R/PC6/CC	1	2	3	\$768

Features:

- Flush mounted
- Hinged lid
- (1) external, auxiliary simplex receptacle (outlet) on bottom
- AA model contains (2) 15-amp simplex receptacles (outlets) only
- BB model contains (2) 15-amp simplex receptacles (outlets) and (2) RJ45 cat 6 data jacks
- CC model contains (2) 15-amp simplex receptacles (outlets) and (1) RJ45 cat 6 data jacks, (1) Mini Stereo inline connector and (1) 15 Pin HD VGA F/F
- 6' grounded cord with plug
- Unit is UL listed and CSA certified *Daisy chaining units, hardwired units and longer cords available, please contact customer service for pricing 800.242.2443





PC6

PC4



Please specify color: Black, stainless, brushed stainless, brushed aluminum, white or silver

ADDITIONAL POWER COMPONENTS

Duplex Receptacles

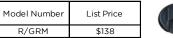
	List Price			
	Circuit I	Circuit II	Circuit III	Circuit IV
Model Number	01	02	02	04
R/DUP/	\$23	\$23	\$23	\$23

Power In-Feed

	List	Price
	Single Circuit*	Hardwire Multi Circuit
Model Number	01	02
R/PIF/	\$219	\$219

* If single circuit is specified, Circuit I Duplex Receptacles must be ordered

2" Black Plastic Grommet (Includes Cutout Operation)



Light Duty IT/AV Snap-In Plate Options

All plates come standard with F/F pass-thru connectors

Model Number	Description	List Price		
R/PLT-01	(2) RJ-45 CAT 6 DATA	\$138		
Model Number	Description	List Price		
D (D) T 00	(1) RJ-45 CAT 6 DATA			
R/PLT-02	(1) RJ-11 CAT 3 VOICE	\$138		
		· · · · · · · · · · · · · · · · · · ·		
Model Number	Description	List Price		
R/PLT-03	(1) 15 PIN HD VGA	\$143	0 0	
Model Number	Description	List Price		
Model R/PLT-04				
Model R/ PL1-04	(1) HDMI	\$164		
Model Number	Description	List Price		
Model R/PLT-05	(1) HDMI	\$243	o 📖 o	
	(1) 15 PIN HD VGA	φ243		
Model Number	Description			

Model Number	Description	List Price	
R/PLT-06	(1) RJ-45 CAT 6 DATA	\$204	
R/PLI-00	(1) 15 PIN HD VGA	\$204	



Model Number	Description	List Price	
	(1) 15 PIN HD VGA	\$182	o 🚟 o 💿
Model R/PLT-07	(1) MINI STEREO	\$182	

Model Number	Description	List Price
Model R/PLT-08	(1) 15 PIN HD VGA	\$338
Model R/PL1-08	(1) MINI STEREO (1) HDMI	\$336

Model Number	Description	List Price
Model R/PLT-09	(1) 15 PIN HD VGA	
Model R/PE1-09	(1) MINI STEREO (1) USB	\$228

Model Number	Description	List Price
Model R/PLT-10	Blank Plate	\$8



o ()) •

CASE GOODS OPTIONAL COMPONENTS

For All	For Credenzas	For Lecterns	For Hospitality Carts
Door Pulls See below no charge Door and Drawer Locks Model R/LC \$253	Laminate Inset Top All credenza tops may be ordered with any non-premium Wilsonart® laminate inset at no upcharge Model LT no charge	Light with Dimmer Switch Model R/LHT \$223 Power supply option recommended	Extended Base Traditional Base Molding (HOS) Only Model TH \$232
Silver or Black Door Locks: price per bay Drawer Locks: price per drawer Wood Interior	Extended Top For edge profile on front edge and ends, width increases by 2' Model TD \$374	Power Supply 6 outlet powerstrip with on/off switch, 15-amp circuit breaker and 7' power cord Model R/PWR \$209	Power Supply and Grommets Includes two grommets on back, 6 outlet powerstrip with on/off switch, 15-amp circuit breaker and 7' power cord Model R/GPS \$386
Model R/WI 20% upcharge	Pull-out Waste Bin Location determined at installation. Available on 24″d units only Model R/WBN (Ea.) \$320	Audio System 35-watt amplifier with one 8- inch speaker. Microphone mounted on lectern. Amplifier has output and input jacks for additional speakers and microphone.	
	Refrigerator For 36"H credenzas Model R/RFG \$1,867	Model R/ADA \$3,097 Microphone and Gooseneck Model R/MGN \$1,093	
	Power Supply and Grommets Includes two grommets on	Electric Height Adjustment Model ELC \$4,160	
	back, 6 outlet powerstrip with on/off switch, 15-amp circuit breaker and 7' power cord	Laptop Pull-Out	
	Model R/GPS \$386 Finished Back Model R/FB 15% upcharge	Model R/LPT \$322 Door Unit 4824	
	E-Version Back Panel	Model R/DOR \$468 Units 4830, 4836, 4842	
	Back panel venting and access to wall outlets. Model E-Version No charge	Model R/DOR2 \$728 Shadow Box Moldings	
		For Traditional Style only (AQ) Model TT \$594	

Pulls (SEE PAGE 10)



Americana[™] Storage and Buffet Credenzas

Flush Base



			WOOD EDGES	LAMINATE	
				AL, AR, AE, AB, AO, AZ, AS, AA, AD, AQ	LS
Size (W x D x H)	Model Number	Number of Doors	Edge Code	List Price	List Price
Credenzas: 16"	D				
18" x 16" x 29"	R/CFA/01829	1	SEE BELOW	\$2,244	\$2,453
36" x 16" x 29"	R/CFA/03629	2	SEE BELOW	\$3,963	\$4,195
54" x 16" x 29"	R/CFA/05429	3	SEE BELOW	\$4,622	\$5,051
72" x 16" x 29"	R/CFA/07229	4	SEE BELOW	\$5,151	\$5,629
90" x 16" x 29"	R/CFA/09029	5	SEE BELOW	\$6,475	\$7,071
Credenzas: 24	"D				
18" x 24" x 29"	R/CFB/01829	1	SEE BELOW	\$2,471	\$2,700
36" x 24" x 29"	R/CFB/03629	2	SEE BELOW	\$4,360	\$4,763
54" x 24" x 29"	R/CFB/05429	3	SEE BELOW	\$5,085	\$5,556
72" x 24" x 29"	R/CFB/07229	4	SEE BELOW	\$5,666	\$6,192
90" x 24" x 29"	R/CFB/09029	5	SEE BELOW	\$7,120	\$7,780
Buffet Credenz	as 24"D				
18" x 24" x 36"	R/CFC/01836	1	SEE BELOW	\$3,089	\$3,374
36" x 24" x 36"	R/CFC/03636	2	SEE BELOW	\$5,448	\$5,953
54" x 24" x 36"	R/CFC/05436	3	SEE BELOW	\$6,357	\$6,945
72" x 24" x 36"	R/CFC/07236	4	SEE BELOW	\$7,062	\$8,118
90" x 24" x 36"	R/CFC/09036	5	SEE BELOW	\$8,900	\$9,724

EDGE CODES:

Tops delivered price includes one edge profile type, either in wood or laminate, choose from the edge codes below, reference our edge for larger images of profiles.

 WOOD:
 CONTEMPORARY - AO (Oval); AB (Reverse Bevel); AL (Lineal Bevel); AZ (bullnose); AR (Radius); AE (Eased Lineal)

 TRADITIONAL - AS (Step Oval); AD (Beaded); AA (Step Radius); AQ (Traditional)

LAMINATE: LS (Lineal Self)



Special Features: e-Version™

When ordered with E-Version option, 24"d credenzas are designed and ready for the internal mounting of most AV equipment and AV equipment racks. This includes openings in the back of the credenza for electrical/AV wire pass through, heat venting for AV equipment and access to wall outlets the entire width of the credenza.



General Specifications:

Credenzas are designed to provide storage space for meeting and conference room areas. They are designed with ample interior storage space and include 1 adjustable shelf in each compartment. Interiors and back are black melamine. Hinges are fully adjustable.

Optional Bases:

Traditional Base Molding (Per Door, Veneer Only)	Model Number R/CTX	125
Plinth Base (Per Door) Plinth Color: Veneer, Silver or Black	Model Number R/CPX	\$158
Leg Base (Per Door) Metal Color: Silver or Black	Model Number R/CNX	\$158
Common Optional Components:		
Laminate Inset Top: All credenza tops may be ordered with any non-premium Wilsonart® laminate inset	Model LT	no charge
Door and Drawer Locks Silver or Black Door Locks: price per bay Drawer Locks: price per drawer	Model R/LCK	\$253
Pull-out Waste Bin: Location determined at installation Available on 24"D units only (per basket)	Model R/WBN	\$320

For all optional components, see page 51.

	CREDENZA		BASE						
1. Model Number	2. Edge Code	3. Finish (See pg. 5)	4. Model Number						
R/CFA/01829	AB	DM							
			OPTI	ONAL COMPONE	NTS (SEE PGS. 66	67)			
5. Pulls	Inset	Door and Drawer Locks	Waste	Fridge	Wood Interior	Extended Top	Extended Top & Base	E-Version	
H5	LT	R/LCK	R/WBN	R/RFG	R/WI			E-Version	1

AMERICANA[™] STORAGE & BUFFET CREDENZAS W/DRAWER

Flush Base



Note: Horizontal Pulls Only

				WOOD EDGES	LAMINATE
				AL, AR, AE, AB, AO, AZ, AS, AA, AD, AQ	LS
Size (W x D x H)	Model Number	Number of Doors	Edge Code	List Price	List Price
Credenzas: 24'	" D			•	
18" x 24" x 29"	R/CFF/01829	1	SEE BELOW	\$2,673	\$2,928
36" x 24" x 29"	R/CFF/03629	2	SEE BELOW	\$4,761	\$5,226
54" x 24" x 29"	R/CFF/05429	3	SEE BELOW	\$5,687	\$6,248
72" x 24" x 29"	R/CFF/07229	4	SEE BELOW	\$6,469	\$7,114
90" x 24" x 29"	R/CFF/09029	5	SEE BELOW	\$8,125	\$8,936
Buffet Credenz	as: 24″D				
18" x 24" x 36"	R/CFG/01836	1	SEE BELOW	\$3,290	\$3,605
36" x 24" x 36"	R/CFG/03636	2	SEE BELOW	\$5,851	\$6,415
54" x 24" x 36"	R/CFG/05436	3	SEE BELOW	\$6,960	\$7,638
72" x 24" x 36"	R/CFG/07236	4	SEE BELOW	\$7,865	\$9,040
90" x 24" x 36"	R/CFG/09036	5	SEE BELOW	\$9,903	\$10,879

EDGE CODES:

Tops delivered price includes one edge profile type, either in wood or laminate, choose from the edge codes below, reference our edge for larger images of profiles.

WOOD: CONTEMPORARY - AO (Oval); AB (Reverse Bevel); AL (Lineal Bevel); AZ (bullnose); AR (Radius); AE (Eased Lineal) TRADITIONAL - AS (Step Oval); AD (Beaded); AA (Step Radius); AQ (Traditional)

LAMINATE: LS (Lineal shelf)

Special Features: e-Version[™]

When ordered with E-Version option, 24"D credenzas are designed and ready for the internal mounting of most AV equipment and AV equipment racks. This includes openings in the back of the credenza for electrical/AV wire pass through, heat venting for AV equipment and access to wall outlets the entire width of the credenza.

General Specifications:

Credenzas are designed to provide storage space for meeting and conference room areas. They are designed with ample interior storage space and include 1 adjustable shelf in each compartment. Interiors and back are black melamine. Hinges are fully adjustable.

Optional Bases:





Leg Base (Per Door) Metal Color: Silver or Black	Model Number R/CNX	\$158
Common Optional Components:		
Laminate Inset Top: All credenza tops may be ordered with any non-premium Wilsonart® laminate inset	Model LT	no charge
Door and Drawer Locks Silver or Black Door Locks: price per bay Drawer Locks: price per drawer	Model R/LCK	\$253
Pull-out Waste Bin: Location determined at installation Available on 24"D units only (per basket)	Model R/WBN	\$320

For all optional components, see page 51.

	CREDENZA		BASE						
1. Model Number	2. Edge Code	3. Finish (See pg. 5)	4. Model Number						
R/CFG/09036	AQ	BC	R/CNX						
			OF	TIONAL COMPOI	NENTS (SEE PGS	51)			
5. Pulls	Inset	Door and Drawer Locks	Waste	Fridge	Wood Interior	Extended Top	Extended Top & Base	E-Version	Power
H5	LT	R/LCK	R/WBN	R/RFG	R/WI			E-Version	R/GPS



LECTERNS

			WOOD VENEER	LAMINATE
			AL, AR, AE, AB, AO, AZ, AS, AA, AD, AQ	LS
Size (W x D x H)	Model Number	Edge Code	List Price	List Price
Audio/Visual P	resentation			
38" x 24" x 48"	R/LEL/04838	SEE BELOW	\$8,474	\$8,396
49" x 30" x 48"	R/LEL/04849	SEE BELOW	\$10,890	\$11,854
Executive				
24" x 24" x 48"	R/LAD/04824	SEE BELOW	\$4,283	N/A
30" x 24" x 48"	R/LAD/04830	SEE BELOW	\$5,286	N/A
36" x 24" x 48"	R/LAD/04836	SEE BELOW	\$5,773	N/A
42" x 24" x 48"	R/LAD/04842	SEE BELOW	\$8,292	N/A
Floor				
24" x 24" x 48"	R/LSG/04824	SEE BELOW	\$3,419	\$3,932
30" x 24" x 48"	R/LSG/04830	SEE BELOW	\$4,269	\$4,729








Audio/Visual Presentation







Floor

EDGE CODES:

Tops delivered price includes one edge profile type, either in wood or laminate, choose from the edge codes below, reference our edge for larger images of profiles.

Executive

 WOOD:
 CONTEMPORARY - AO (Oval); AB (Reverse Bevel); AL (Lineal Bevel); AZ (bullnose); AR (Radius); AE (Eased Lineal)

 TRADITIONAL - AS (Step Oval); AD (Beaded); AA (Step Radius); AQ (Traditional)

LAMINATE: LS (Lineal Self)

General Specifications:

The Audio/Visual Presentation Lectern is designed to house a computer; both monitor and CPU, with a keyboard pull out tray, a side pull out shelf to accommodate a projector or object camera and has storage below to hold additional electronic equipment. All units are shipped complete with power supply and grommets, one electrical grommet in the center of the toe kick on the speaker side and sturdy 3" twin wheel hidden casters.

The Executive and Floor Lecterns feature a black non-glare adjustable reading shelf, one permanent shelf, sturdy 3" twin wheel casters and grommets.



Common Optional Components:

Light with Dimmer Switch Power supply option recommended	Model R/LHT	\$223
Power Supply: 6 outlet powerstrip with on/off switch, 15 amp circuit breaker and 7' power cord	Model R/PWR	\$209
Audio System: 35-watt amplifier with one 8-inch speaker. Microphone mounted on lectern. Amplifier has output and input jacks for additional speakers and microphone	Model R/ADA	\$3,099
Microphone and Gooseneck	Model R/MGN	\$1,093
Door Unit 4824 Units 4830, 4836, 4842		
Door and Drawer Locks Silver or Black Door Locks: price per bay Drawer Locks: price per drawer	Model R/LCK	\$253

For all optional components, see page 51

LECTERN			OPTIONAL COMPONENTS (SEE PGS 51)							
1. Model Number	2. Edge Code	3. Finish (See pg. 5)	4. Light	Audio	Microphone	Height Adjust	Laptop	Door Locks	Door Pulls	Shadow Box
R/LEL/04838	AO	BM	R/LHT		R/ADA					



AMERICANA[™] HOSPITALITY CARTS

			WOOD EDGES	LAMINATE	
			AL, AR, AE, AB, AO, AZ, AS, AA, AD, AQ	LS	
Size (W x D x H)	Model Number	Edge Code	List Price	List Price	
With Front Ser	ving Shelf				
30" x 19" x 36"	R/HOC/03036	SEE BELOW	\$3,028	\$3,054	
With Front and Side Serving Shelves					
30" x 24" x 36"	R/HOS/03036	SEE BELOW	\$5,346	\$5,571	
36" x 24" x 36"	R/HOS/03636	SEE BELOW	\$5,737	\$5,815	





Contemporary Edges Traditional Edges Step Oval Step Radius Lineal Bevel Radius Eased Lineal AL AR AE AS AA Oval Traditional Bullnose **Reverse Bevel** Beaded AO AZ AQ AB AD

With Front Serving Shelf

With Front and Side Serving Shelves

EDGE CODES: Tops delivered price includes one edge profile type, either in wood or laminate, choose from the edge codes below, reference our edge for larger images of profiles.

WOOD: CONTEMPORARY - AO (Oval); AB (Reverse Bevel); AL (Lineal Bevel); AZ (bullnose); AR (Radius); AE (Eased Lineal) TRADITIONAL - AS (Step Oval); AD (Beaded); AA (Step Radius); AQ (Traditional)

LAMINATE: LS (Lineal Self)

General Specifications:

The 19" deep Mobile Hospitality Cart with front serving shelf is designed with a black plastic laminate front serving shelf for additional serving space. Unit has recessed black laminate top, storage space below with double doors and sturdy 3" casters.

The Mobile Hospitality Cart with Front and Side Serving Shelves is designed with front pull-out shelves and additional shelves that extend out from each side to provide extra serving space. Shelf surfaces are black plastic laminate for greater durability. Unit has recessed black laminate top, storage space below with double doors and concealed sturdy 3" casters.

Optional Bases:

Extended Base Traditional Base Molding (Per Door, Veneer	[·] Only) Model Number R/CTX	¢070
*Available in HOS model only		ψ232
Common Optional Components:		
Power Supply and Grommets Includes two grommets on back, 6 outlet powerstrip with on/off switch, 15-amp circuit breaker and		¢700
7' power cord	Model R/GPS	\$386
Door and Drawer Locks Silver or Black Door Locks: price per bay Drawer Locks: price per drawer	Model R/LCK	\$253

For all optional components, see page 51



	CART							
1. Model Number	2. Edge Code	3. Finish (See pg. 5)						
R/HOS/03036	AZ	NC						
	OPTIONAL COMPONENTS (SEE PGS 66 - 67)							
4. Door Pulls	Door Locks	Power Supply	Extended Base	Wood Interior				
H1-BL	R/LCK		R/WI					



AMERICANA[™] VISUAL BOARD CABINETS

With Edge Detail on Perimeter



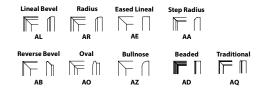


Opened

Closed

			WOOD EDGES	LAMINATE
			AL, AR, AE, AB, AO, AZ, AS, AA, AD, AQ	LS
Size (W x D x H)	Model Number	Edge Code	List Price	List Price
24" x 36"	R/VIS/02436	SEE BELOW	\$1,923	\$2,100
36" x 32"	R/VIS/03632	SEE BELOW	\$2,789	\$3,046
48" x 32"	R/VIS/04832	SEE BELOW	\$2,979	\$3,251
48" x 48"	R/VIS/04848	SEE BELOW	\$3,460	\$3,780
60" x 48	R/VIS/06048	SEE BELOW	\$4,374	\$4,779
72" x 48"	R/VIS/07248	SEE BELOW	\$4,508	\$4,922

WOOD EDGE CODES



General Specifications:

All Visual Board Cabinets are Porcelain on steel shipped complete with low gloss dual purpose writing surface. Fabric tack boards mounted on each door, flipchart paper pad and holder mounted behind left door, pegs on right door, four dry erase markers, eraser and mounting hardware. Primarily designed as an excellent low gloss dry erase writing surface, it also can serve as a projection screen for those images that don't require an embossed surface.

Writing Surface: Porcelain on Steel

Our low gloss Porcelain writing surface is the highest performing surface that is available and is the only surface that is guaranteed to not chip, ghost or scratch for the life of the product.

Common Optional Components:

Cabinet Size Model Number Price		
48" x 48" \$158		
60" x 48" \$173		
72" x 48" \$183		
Cabinet Door Lock	Model R/LKW	\$285
Specify Color: Black/Sliver/Brass		
Additional Paper Pads: 1 carton of paper pads - 4 pads per car	ton	
	lon	
4832 cabinets and smaller:	Model R/PAP/01	\$158
4832 cabinets and smaller: 4848 cabinets and larger:	Model R/PAP/01	
4832 cabinets and smaller:	Model R/PAP/01	
4832 cabinets and smaller:	Model R/PAP/01 Model R/PAP/02	\$184
4832 cabinets and smaller: 4848 cabinets and larger:	Model R/PAP/01 Model R/PAP/02	\$184
4832 cabinets and smaller: 4848 cabinets and larger:	Model R/PAP/01 Model R/PAP/02 Model R/PEN/01	\$184 \$64



Inside Door Porcelain Writing Surface: Inside of doors for 48" x 48" and smaller	Model PD	\$789
Inside Door Laminate Writing Surface: Inside of doors for 60" x 48" and larger	Model PL	\$348

Common Fabric Colors: C.F. Stinson Mira Collection



Yardage Requirements for COM			
2436 cabinets	1 1/2 yds		
3632 cabinets	2 yds		
4832 cabinets	2 1/2 yds		
4848 cabinets	3 1/2 yds		
6048 cabinets	4 yds		
7248 cabinets	4 1/2 yds		

BOARD						
1. Model Number	2. Edge Code	3. Finish (See pg. 5)	4. Fabric Color (See pg. 7)			
R/VIS/02436	AL	PC	SHADOW			
	OPTIONAL COMPONENTS					
5. Projection Screen	Door Lock	Additional Paper	Pens/Erasers	Shadow Box	Inside of Door	
R/PRO/01	R/LCK					



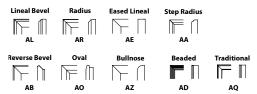
AMERICANA[™] WHITE BOARDS

Executive Frame Wall Mount



			WOOD EDGES		
			AL, AR, AE, AB, AO, AZ, AA, AD, AQ		
Size (W x D x H)	Model Number	Edge Code	List Price		
Dual Write™: P	rojection White B	oard			
48" x 32"	R/SYD/04832	SEE BELOW	\$1,543		
48" x 48"	R/SYD/04848	SEE BELOW	\$1,912		
60" x 48	R/SYD/06048	SEE BELOW	\$2,596		
72" x 48"	R/SYD/07248	SEE BELOW	\$2,699		
96" x 48"	R/SYD/09648	SEE BELOW	\$3,377		
Porcelain: Dry	Porcelain: Dry Erase White Board				
48" x 32"	R/SYS/04832	SEE BELOW	\$1,775		
48" x 48"	R/SYS/04848	SEE BELOW	\$2,199		
60" x 48	R/SYS/06048	SEE BELOW	\$2,899		
72" x 48"	R/SYS/07248	SEE BELOW	\$3,105		
96" x 48"	R/SYS/09648	SEE BELOW	\$3,883		

EDGE CODES



General Specifications:

Wood White Boards feature your choice of Dual Write[™] or Porcelain writing surface, a wood tray and a 3/4" W wood frame. All White Boards ship complete with four dry erase markers, eraser and all hardware required for mounting. Hidden Z-bracket mounting is used.

Writing Surface:

Porcelain on Steel Writing Surface: Primarily designed as an excellent low gloss dry erase writing surface, it also serves as a projection screen for those images that don't require an embossed surface.


Porcelain low gloss writing surface is the highest performing surface that is available and is the only surface that is guaranteed to not chip, ghost or scratch for the life of the product.

OPTIONAL COMPONENTS

	OPTIONAL		
1. Model Number	2. Edge Code	3. Finish (See pg. 5)	4. Pens/Erasers
R/SYS/09648	AB	CA	R/PEN/01

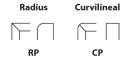
AMERICANA[™] WHITE BOARDS

Thin Frame Wall Mount



EDGE CODES: RP, CP				
Size (W x D x H)	Model Number	Edge Code	List Price	
Dual Write™: P	rojection White B	oard		
48" x 32"	R/SYT/04832	SEE BELOW	\$759	
48" x 48"	R/SYT/04848	SEE BELOW	\$1,117	
60" x 48"	R/SYT/06048	SEE BELOW	\$1,329	
72" x 48"	R/SYT/07248	SEE BELOW	\$1,441	
96" x 48"	R/SYT/09648	SEE BELOW	\$1,750	
Porcelain: Dry	Erase White Boar	rd		
48" x 32"	R/SYP/04832	SEE BELOW	\$910	
48" x 48"	R/SYP/04848	SEE BELOW	\$1,340	
60" x 48"	R/SYP/06048	SEE BELOW	\$1,609	
72" x 48"	R/SYP/07248	SEE BELOW	\$1,729	
96" x 48"	R/SYP/09648	SEE BELOW	\$2,099	

Edge Codes:



General Specifications:

Wood White Boards feature your choice of Dual Write™ or Porcelain writing surface, a wood tray and a 3/4"W wood frame. All White Boards ship complete with four dry erase markers, eraser and all hardware required for mounting. Hidden Z-bracket mounting is used.

Writing Surface:

Porcelain on Steel Writing Surface: Primarily designed as an excellent low gloss dry erase writing surface, it also serves as a projection screen for those images that don't require an embossed surface.

Porcelain low gloss writing surface is the highest performing surface that is available and is the only surface that is guaranteed to not chip, ghost or scratch for the life of the product.

OPTIONAL COMPONENTS

Example for How to Order

Required components in red

BOARD			OPTIONAL
1. Model Number	2. Edge Code	3. Finish (See pg. 5)	4. Pens/Erasers
R/SYD/09648	CP	NB	R/PEN/01







6845 Wedgwood Court N | Maple Grove, MN 55311 | 800.242.2443 | FX 800.258.5591 | NEVERS.COM





